




The Journey of a Lifetime

Every day, the family of Newmar products transports thousands of free spirits on some of the most exciting journeys of their lives. These journeys begin with quality products that are continuously improved with our customers in mind. For instance, a standard feature on all 2002 Dutch Star floorplans is the Ford 22,000-lb. chassis. We have also redesigned the exterior, including the windshield, front and rear caps, headlights and taillights. The 2002 Dutch Star also features increased fresh water capacity for your convenience and stylized exterior graphics to customize the exterior of your Dutch Star to fit your style.



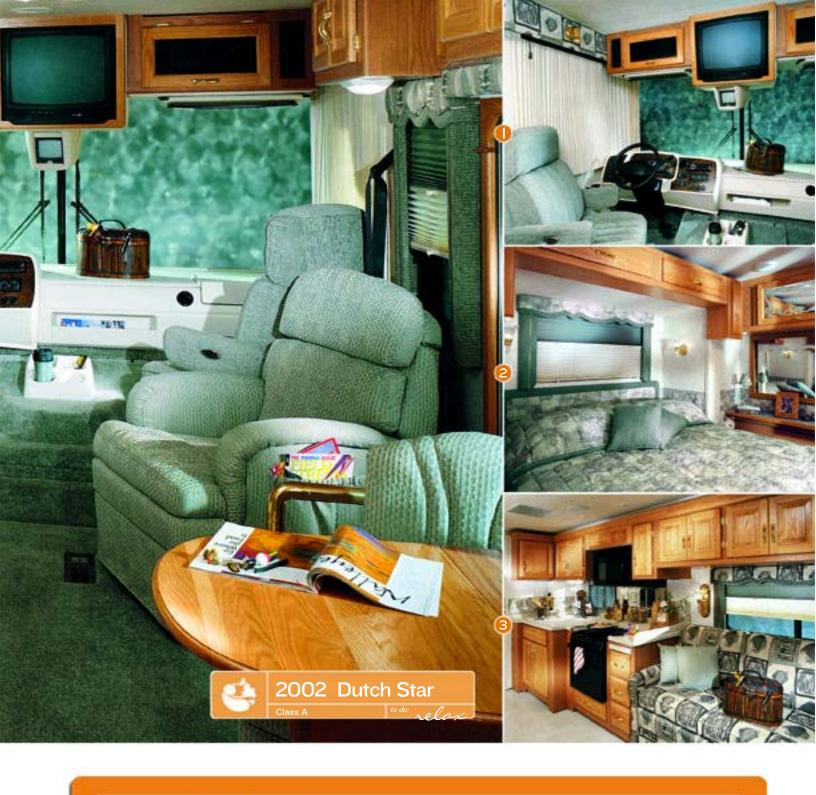




New Horizons, New Interiors

No matter where you travel, you will enjoy the familiar surroundings of your luxurious and comfortable Dutch Star. In fact, the 2002 model brings you new and improved features to begin your journey. We've redesigned the dash to give it a fresh look and the slideout kitchen floorplan comes with a new GE 30" microwave with more cooking space, 50 more watts and sensor functions to make mealtime easier. We've also created three new interiors with new colors and patterns to give you a selection of interior choices for increased interior comfort.

Main photo shows Dutch Star Class A 3368 with Oak and Foilage decor.





Inset Photos:
Use the legend at right to find photo number.
See descriptions below.

- I. Cockpit 2. Bedroom 3. Kitchen (Oak)

	2

Flexsteel swivel and recline front seats and a tilt steering wheel add to the driver's comforts, while the 19" color TV located in-dash overhead provides endless entertainment for passengers.

The queen-sized bed features a standard quilted bedspread with reverse sham and is surrounded by Oak cabinets that provide plenty of storage.

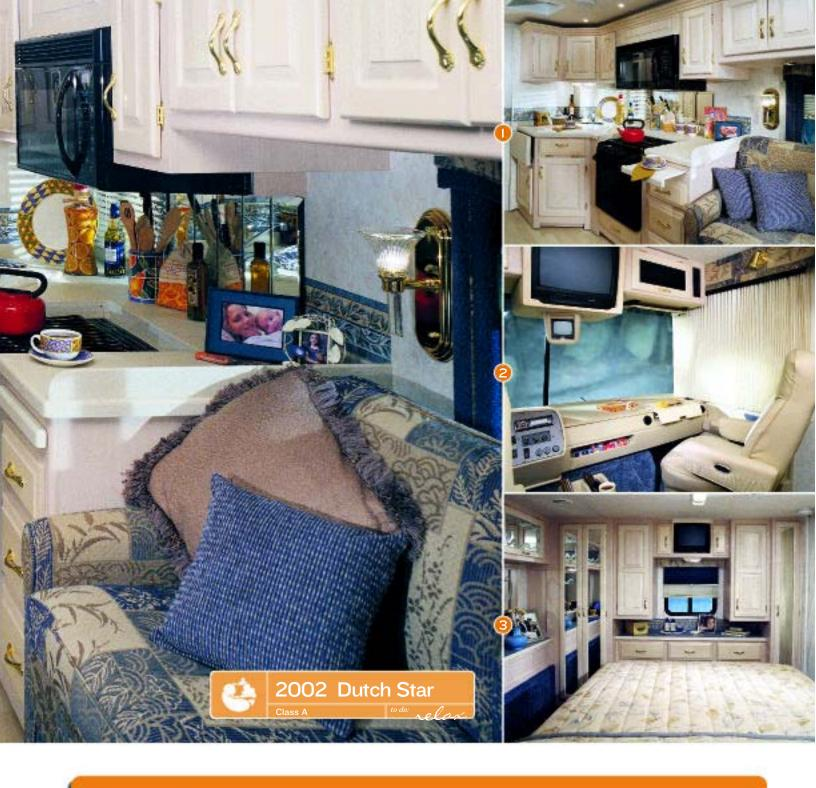
The kitchen is shown with standard Oak cabinetry and features a spacesaver microwave, three-burner recessed range with glass oven door and a Dometic* refrig -



Home Sweet Motorhome

At Newmar, we know that your motorhome is your home away from home. You want a look that welcomes you every time you step inside. We want a look that maintains its quality and aesthetic beauty year after year. That's why we offer you a variety of interior options to customize your Dutch Star just the way you want it. You can select the decor that's right for you, whether it's Silver Lake Blue, Foilage or Gray Dawn. You can choose standard Oak cabinetry or optional Snow Maple cabinets. The freedom to travel, the freedom to personalize your Dutch Star — only the best from Newmar.

Main photo shows Dutch Star Class A 3566 with optional Snow Maple and Silver Lake Blue decor





Inset Photos:
Use the legend at right to find photo number See descriptions below.

- I. Kitchen 2. Cockpit 3.Bedroom

	2		
legend			

The kitchen, shown with optional Snow Maple cabinetry, features a three-burner recessed range with glass oven door a space-saver microwave and a Dometic refrigerator with matching door panels.

The dash slideout feature provides a flat surface for any purpose The 19" above-dash color TV is placed conveniently for easy viewing

Shown in Silver Lake Blue, the bedroom features a beautifully quilted bedspread with reverse sham as standard features optional Snow Maple cabinets and a color television.



Freedom to Choose


to some of your favorite places or chart a new course for adventure. We have integrated some new features for 2002 that will make getting there half of the fun. New graphics trim the exterior, and new colors are an option on the Dutch Star's fully painted exterior. The Dutch Star exterior is also redesigned with new front and rear caps, a new windshield, bumper, headlights and taillights. A redesigned entrance power step provides better accessibility and more freedom to get in and out to see the sites. The Dutch Star gives you the freedom to choose your destination, choose your style and choose quality — that's our promise.




colors (left to right): Grey Charcoal,Sepia Brown










Year 'Round Style

Weekends to visit friends or winters to enjoy the sun, the Dutch Star Diesel Pusher is the perfect motorhome to accommodate all your traveling needs. The 2002 model-year improvements include a new style of carpet. We have also increased counter space via a pullout countertop extension that slides into a cabinet slot when not in use. Pecan-Maple hardwood cabinetry is another new interior option that helps you personalize the interior decor to suit your taste and enhance your experience.

Main photo shows Dutch Star Diesel Pusher 3892 with optional Cherry hardwood and Black Pearl decor.





Inset Photos:
Use the legend at right to find photo number.
See descriptions below.


- I. Living Area 2. Cockpit 3.Bedroom/Bathroom

	2
legend	

The optional L-shaped leather/vinyl sofa is shown with optional Cherry hardwood cabinets

The in-dash AM/FM stereo with CD player and Flexsteel leather/vinyl front seats with six-way power, lumbar support and passen-ger footrest help to make every journey pure ly enjoyable


Optional Cherry hardwood cabinets create a rich decor in the bedroom and bathroom, shown in Black Pearl.



The Best in Life

Special moments await you in the new Dutch Star Diesel Pusher. Select from our wide variety of decors, Black Pearl, Purple Haze, Silver Lake Blue, Foilage or Gray Dawn, to create an interior you'll enjoy year after year. Oak cabinetry is a standard feature, but you may choose one of our four woodwork options: Oak hardwood, Cherry hardwood, Frosted Maple hardwood, Snow Maple or the newest option, Pecan-Maple hardwood. The freedom to choose, the freedom to travel and the freedom to experience the best in life — all with the Dutch Star Diesel Pusher.

Main photo shows Dutch Star Diesel Pusher 3567 with optional Snow Maple and Foilage decor





Inset Photos:
Use the legend at right to find photo number.
See descriptions below.

- I. Bedroom 2.Kitchen 3.Lavatory

	2
legend	

Optional Snow Maple cabinetry and a quilt-ed bedspread with pillow shams and accent pillows add to the bedroom's charm. Shown in Foilage decor.

The sofa is shown in Purple Haze with beautiful Oak hardwood cabinets.

The spacious bathroom, shown in Purple Haze, features an elegant glass shower door and solid surface countertop with color-coordinated edge.



motorized chassis features

- Cruise Control
- · Stainless Steel Wheel Simulators
- · Tilt Steering Wheel

air conditioning & heating

- 15.000 BTU Brisk® Central Air Conditioner
- · Dash Heater and Air Conditioner High Output
- · LP Leak Detector

appliances & accessories

- 6-Gallon Gas Water Heater (direct spark ignition)
- · Spacesaver Microwave
- 19" Color TV in Dash Overhead
- 25" TV in 3058 Entertainment Center
- 3-Burner Recessed Range with Glass Oven Door (piezzo ignition)
- · AM/FM Dash Stereo with CD Player
- · Cable TV Connection with RG6 Coax
- Dometic® 3862 Refrigerator (8 cu. ft.)
- · Hardwood Raised Panel Refrigerator Front
- Satellite Prep Phone/TV Jack and Recept
- TV Antenna with Power Booster (one exterior and two interior jacks)

cabinets & furniture

 Flexsteel[®] Swivel and Recline Front Seats, with 3-Point Seat Belt

- Flexsteel[®] Swivel Barrel Chair (where shown on floorplan drawing)
- · Drawers with Metal Guides
- · Laminate Countertop in Bathroom with Porcelain Lavatory
- Oak Hardwood Raised Panel **Cabinet Doors**
- Corian® Countertop in Kitchen with Color-Coordinated Edge and Acrylic Sink

electrical features

- 55-Amp Converter
- · Two I2-Volt House Batteries on Pull-out Tray
- Battery Disconnect (for house batteries)
- 4.800-Watt Generac® Generator with One Remote Switch
- 5-Watt Solar Panel to Charge **Chassis Battery**
- · Driving Lights
- · Emergency Engine Start Switch
- · Exterior Security Lights (one installed on each side)
- Lights in Exterior Storage Compartments

exterior features

- Brite-Tek Roof with 7mm Decking
- Convex Exterior Mirrors with Remote Control and Defrost
- **Gel-Coated Fiberglass Exterior Sides**

- · Hitch for Towing Car, with Two Extra 14-Gauge Wires for Customer Use (class-3, 5000# rating)
- · Roof Rack and Ladder

interior features

- · Vinyl Floor in Kitchen and Bathroom Areas
- Day/Night Pleated Window Shades and Lambrequins
- Quilted Bedspread with Reverse Sham
- · Woven Soft Touch Ceiling

plumbing/bath features

- Monitor Panel
- Sealand 500+ China Stool
- Sewage Holding Tank Rinse
- · Tub/Shower Surround with Shower Door
- · Water Heater Bypass System

construction features

Aluminum Frame Sidewalls and Roof Construction, 16" On Center

windows, awnings & vents

- Tinted Safety Glass Windows
- · Automatic Double Entrance Door Step
- Fan-tastic Vent with Rain Sensor in Kitchen Area
- Power Vent in Bathroom with Wall Switch
- Skylight in Bathroom (located above tub/shower)

option packages

- Two 13,500 BTU Penguin® Air Conditioners, 6,600-Watt Generac® Generator, 50-Amp Service, Flex Cord and Auto Changeover [154 lbs.]
- Touch Control Jacks, Rear View Monitor System, A&E Main Slideout Cover and 8500 Side Awning [173 lbs.]

appliances & accessories

Ceiling Fan in Bedroom (available on 3455, 3465) [10 lbs.]

cabinets & furniture

- Snow Maple Cabinets
- Ultra Leather Cirrus® Front Seats with 6-Way Power, Power Lumbar and Ergo-flex Arms [50 lbs.]
- Ultra Leather Cirrus® Swivel Barrel Chair in lieu of Standard (not available on 3058) [5 lbs.]
- Built in Booth Dinette in lieu of Standard (available on 3368, 3455, 3466, 3666) [23 lbs.]

electrical features

 400-Watt Inverter (for dash TV) [10 lbs.]

interior features

- I2" Marble Look Floor Tile in Bathroom and Kitchen Areas [57 lbs.]
- Simulated Plank Floor in Bathroom and Kitchen Areas [71 lbs.]

windows, awnings & vents


· Driver's Side Door with Power Window (available on 3058, 3256, 3455) [50 lbs.]




Visit www.newmarcorp.com for a complete list of all available options and swatches.



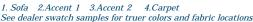
Silver Lake Blue



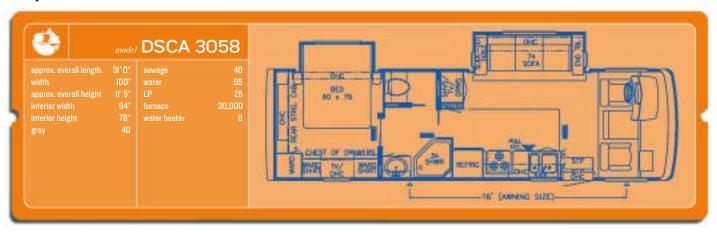


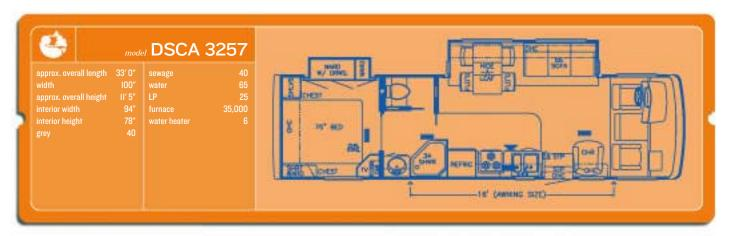
Gray Dawn

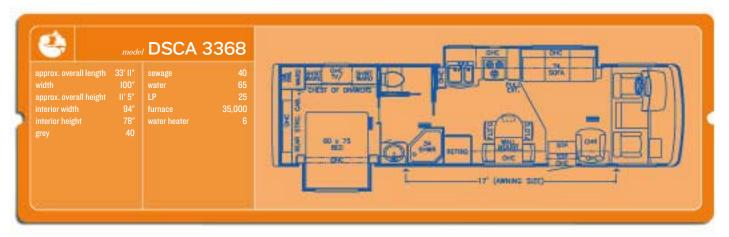
Foilage

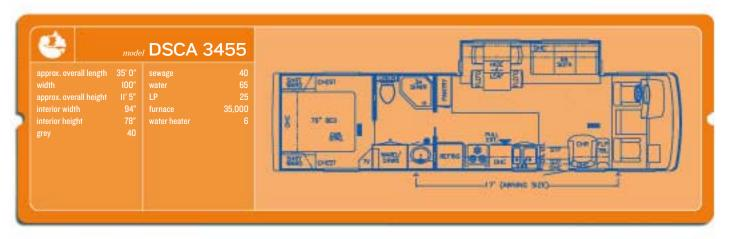


Specifications: 2002 Dutch Star Class A

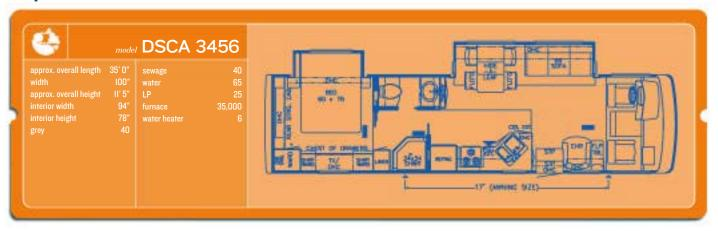


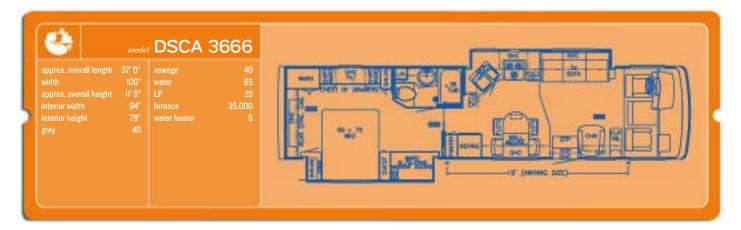




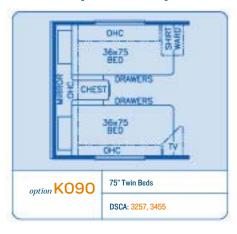


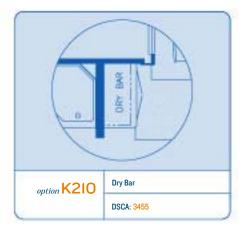
Specifications: 2002 Dutch Star Class A





Floorplan Options: 2002 Dutch Star Class A





	Model	Engine HP	Axle Ratio	Fuel Cap.	Wheel Base	Front GAWR	Rear GAWR	GVWR	GCWR	Approx. UVW	Appro
w	2002DSDP3567	330	4.63	100	216	12,000	19,000	31,000	41,000	22,782	8,2
Dutch Star DP Freightliner Chassis	2002DSDP3852	330	4.63	100	252	12,000	19,000	31,000	41,000	23,456	7,54
	2002DSDP3855	330	4.63	100	252	12,000	19,000	31,000	41,000	23,318	7,6
	2002DSDP3858	330	4.63	100	252	12,000	19,000	31,000	41,000	22,938	8,0
	2002DSDP3872	330	4.63	100	252	12,000	19,000	31,000	41,000	23,228	7,7
	2002DSDP389I	330	4.63	100	252	12,000	19,000	31,000	41,000	23,587	7,4
g rt	2002DSDP3892	330	4.63	100	252	12,000	19,000	31,000	41,000	23,326	7,6
□ 👨	2002DSDP3893	330	4.63	100	252	12,000	19,000	31,000	41,000	22,686	8,3
ь.	2002DSDP4095	330	4.63	150	276	12,000	19,000	31,000	41,000	24,492	6,5
	2002DSDP3852	350	4.63	100	252	12.000	19.000	31.000	41,000	24,056	6.9
0 .0	2002DSDP3858	350	4.63	100	252	12,000	19,000	31,000	41,000	23,538	7,4
	2002DSDP3872	350	4.63	100	252	12,000	19,000	31,000	41,000	23,828	7,1
Star DP	2002DSDP389I	330	4.63	100	252	12,000	19,000	31,000	41,000	24,187	6,8
St	2002DSDP3892	350	4.63	100	252	12,000	19,000	31,000	41,000	23,926	7,0
당한	2002DSDP4095	350	4.63	150	276	12,000	19,000	31,000	41,000	25,092	5,9
Dutch Star DP Spartan Chassis											
. <u>v</u>	2002DSCA3257	340	4.78	75	200	8,000	14,500	22,000	26,000	16,245	5,7
CA	2002DSCA3368	340	4.78	75	208	8,000	14,500	22,000	26,000	16,780	5,2
근품	2002DSCA3455	340	4.78	75	216	8,000	14,500	22,000	26,000	16,449	5,
Star se Ch	2002DSCA3456	340	4.78	75	216	8,000	14,500	22,000	26,000	16,799	5,
Dutch Star CA Workhorse Chassis	2002DSCA3666	340	4.78	75	228	8,000	14,500	22,000	26,000	17,505	4,
>											
	2002DSCA3058	310	5.38	75	178	7,500	14,500	22,000	26,000	15,793	6,2
S. S.	2002DSCA3257	310	5.38	75	200	7,500	14,500	22,000	26,000	15,990	6,0
C Sign	2002DSCA3368	310	5.38	75	208	7,500	14,500	22,000	26,000	16,525	5,4
Star C/ Chassis	2002DSCA3455	310	5.38	75	216	7,500	14,500	22,000	26,000	16,194	5,8
	2002DSCA3456	310	5.38	75	216	7,500	14,500	22,000	26,000	16,544	5,4
Dutch Ford (2002DSCA3666	310	5.38	75	228	7,500	14,500	22,000	26,000	17,250	4,7

^{*}Lengths, heights, widths and dry weights are approximate. Weight will vary based on optional equipment added to the above base weight.

Diesel



- Cruise Control
- · Stainless Steel Wheel Simulators
- · Tilt and Telescope Steering Wheel

air conditioning & heating

- 13,500 BTU Penguin Central Air Conditioner
- LP Leak Detector
- · Dash Heater and Air Conditioner **High Output**

appliances & accessories

- · 10-Gallon Gas/Electric Water Heater (direct spark ignition)
- Spacesaver Microwave
- 27" Color TV in Dash Overhead
- Color TV in Bedroom
- 3-Burner Recessed Range with Glass Oven Door (piezzo ignition)
- Air Horns
- AM/FM Dash Stereo with CD Player
- · Cable TV Connection with RG6 Coax
- Dometic® 3862 Refrigerator (8 cu. ft.)
- · Hardwood Raised Panel Refrigerator Front
- · Rear View Monitor System
- TV Antenna with Power Booster, One Exterior and Two Interior Jacks

cabinets & furniture

- Flexsteel® Leather/Vinyl Front Seats with 6-Way Power, Lumbar Support and Passenger Footrest
- Flexsteel[®] Swivel and Recline Front Seats, with 3-Point Seat Belt

- Flexsteel® Swivel Rocker Recliner with Adjustable Headrest
- · Drawers with Metal Guides
- Hidden Leaf Dinette Table with Two Fixed Chairs and Two Folding Chairs
- Oak Hardwood Raised Panel **Cabinet Doors**
- Corian® Countertop in Bathroom with Color-Coordinated Edge and Integrated Porcelain Lavatory
- Corian® Countertop in Kitchen with Color-Coordinated Edge and Acrylic Sink

electrical features

- Two 45-Amp Converters
- Two 6-Volt Batteries
- **Battery Disconnect** (for house batteries)
- 7,500-Watt Generac® Diesel Generator on Slides with Automatic Changeover
- 5-Watt Solar Panel to Charge Chassis Battery
- 50-Amp Electrical Service with Flexible Cord
- **Driving Lights**
- **Emergency Engine Start Switch**
- **Exterior Security Lights** (one installed on each side)
- Interior Courtesy Lights
- Lights in Exterior Storage Compartments

exterior features

- Brite-Tek Roof with 7mm Decking
- **Convex Exterior Mirrors with Remote** Control and Defrost

- · Gel-Coated Fiberglass Exterior Sides
- Hitch for Towing Car, with Two Extra 14-gauge wires for customer use (class-3, 5000# rating)
- · Hydraulic Leveling Jacks with Touch Manual Control
- Roof Rack and Ladder

interior features

- Day/Night Pleated Window Shades and Lambrequins
- · Padded Vinyl Ceiling
- Quilted Bedspread with Pillow Shams and Accent Pillows

plumbing/bath features

- **Exterior Shower** (located on off door side)
- Fiberglass Tub/Shower with Glass Shower Door
- Monitor Panel
- Sealand 500+ China Stool
- Sewage Holding Tank Rinse
- Water Heater Bypass System

construction features

 Aluminum Frame Sidewalls and Roof Construction, 16" On Center

windows, awnings & vents

- · Tinted Safety Glass Windows
- Automatic Double Entrance Doorstep
- Fan-tastic Vent with Rain Sensor in Kitchen Area
- Power Vent in Bathroom with Wall Switch
- Skylight in Bathroom with Soft Shade (located above tub/shower)

appliances & accessories

- 30" Convection Microwave with 3-Burner Cooktop [I3 lbs.]
- Dometic® 1062 Refrigerator (10 cu. ft.) [91 lbs.]

cabinets & furniture

- · Cherry Hardwood Cabinets [25 lbs.]
- Frosted Maple Hardwood Cabinets [25 lbs.]
- Oak Hardwood Cabinets [25 lbs.]
- **Pecan-Maple Hardwood Cabinets** [25 lbs.]

electrical features


- 400-Watt Inverter (for dash TV) [IO lbs.]
- Roof-Mounted Spot Light [3 lbs.]
- Trace 2,000-Watt Inverter and Two Extra Batteries [178 lbs.]


interior features


 Ceramic Floor Tile in Bathroom and Kitchen Area [IIO lbs.]



Visit www.newmarcorp.com for a complete list of all available options and swatches.









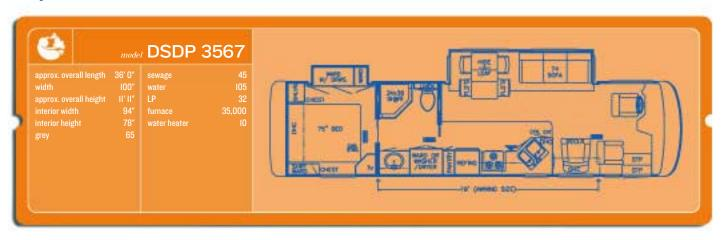


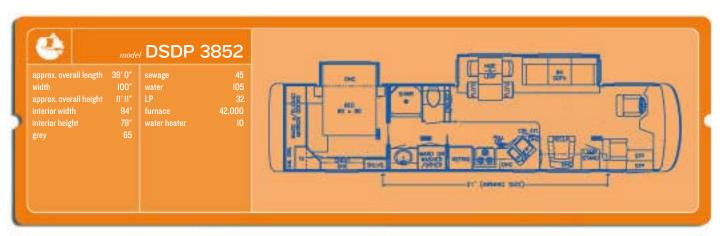
(Top) Black Pearl, Purple Haze, Silver Lake Blue (Bottom) Foilage, Gray Dawn

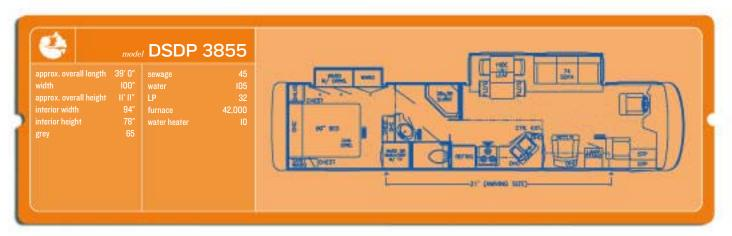
1.Sofa 2.Accent 1 3.Accent 2 4.Carpet See dealer swatch samples for truer colos and fabric locations.

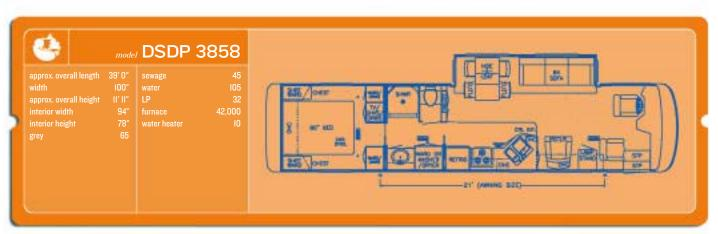


Specifications: 2002 Dutch Star Diesel Pusher

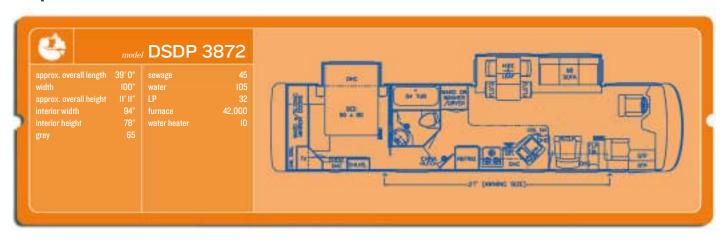


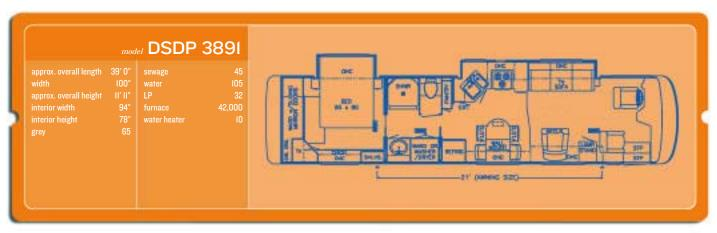


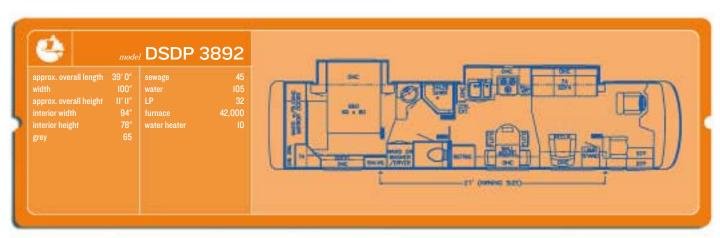


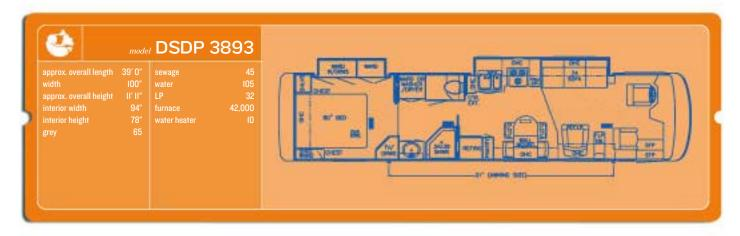


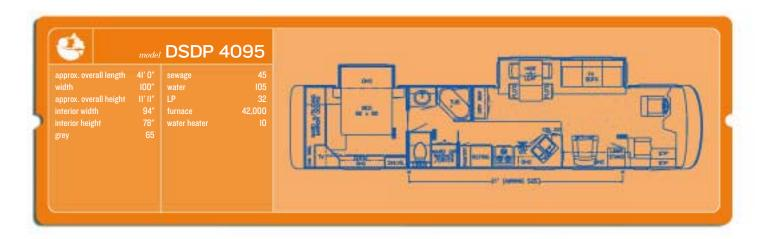
Specifications: 2002 Dutch Star Diesel Pusher



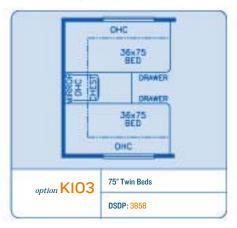


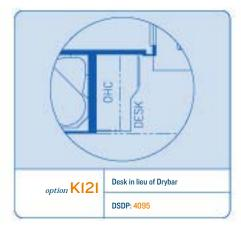






Floorplan Options: 2002 Dutch Star Diesel Pusher





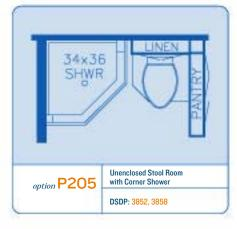


















Beneath the Surface

At Newmar, our relentless pursuit of quality is a source of great pride. That's why we're not afraid to reveal what we're really made of. When you look below the surface you can see our construction is unlike any other. We don't take short cuts, we construct. Our units are framed like the framing in your home. No matter which model you buy, each Newmar motorhome is assembled on the same production line, built with the same high standards and care. Newmar Quality: A Way of Life, and we mean that from the inside out.

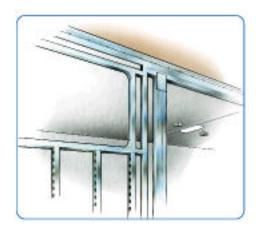
> We prefer sidewall framing 16 inches on center with aluminum studs. Why? Because this construction provides room for more insulation and allows wall outlets to be positioned like those in your home. In addition, this sidewall doesn't depend on the lamination process for its strength.

- Stylish one-piece fiberglass front cap
- Welded aluminum crowned roof structure with 16" on-center framing
- True central air conditioning Insulated ducted distribution and return
- I" tubular aluminum rafter with full ioint weld
- Exclusively designed slideout header for added strength
- 6. Fiberglass batten insulation
- Brite-Tek or fiberglass roof
- Exclusive slideout roof dam channeling water run off
- 9. Aluminum or fiberglass wrap Additional aluminum reinforced extrusion connecting sidewall to roof
- punched holes allows for:

 - Wiring to run through the sidewalls

 - Increased strength of the stud
- 16" on-center framing
- 12. Composite one-piece gel coat exterior sidewall
- 13. Stylish one-piece fiberglass rear cap
- 14. Molded wheelwell liners in most units
- 15. Tinted safety glass
- 16. Electric rack and pinion slideout Flush floor slideAutomotive-style double bulb seal
- 17. Plush carpet
- 18. Carpet padding
- 19. 5/8" floor decking
- 20. Fiberglass batten insulation
- 21. 2" x 3" wood stringer
- 22. Fiberglass batten insulation
- 24.5/8" bead foam
- 25.Plywood interior wall board
- 26. Welded interlocking top and bottom rail to sidewall stud

1to 26



Delivering on Our Promises

The Newmar warranty is as straightforward and honest as our philosophy — build an excellent product and stand behind it all the way. We take pride in the fact that our 36-month or 36,000-mile, bumper-to-bumper limited warranty is the best in the industry. Being the best has many advantages. Not only do our customers go home with confidence and peace of mind, they go home with a warranty that is easy to read and understand, with no hidden fine print or confusing language.

At Newmar, we engineer quality into everything we build and require the same high standards of every component we include in our products. So, when you compare warranties, check the fine print. We think you will find our warranty amazingly simple and surprisingly complete... just the way our customers want it.

Exacting quality, simple language, and products you can trust and enjoy. That is the Newmar promise.

*Warranty does not cover tires, batteries or chassis. The chassis is covered by the individual manufacturer's warranty.



Newmar Quality: A Way of Life

NEWMAR CORPORATION
355 N DELAWARE ST
PO BOX 30
NAPPANEE IN 46550-0030
219-773-7791 Fax 219-773-2895
www.newmarcorp.com

Don't forget to check out the Newmar Kountry Klub. All you need for eligibility is to be a proud owner of any of the fine Newmar recreational vehicles.

We invite you to visit our state-of-the-art production facility in Nappanee, Indiana. Plant tours are offered at I0:00 a.m. and I:00 p.m., Monday through Friday.



official Newmar dealer

Some features shown in our literature are optional. Colors and finishes are photographic representations and may appear differently when viewing actual materials. Prices, specifications and floorplans are subject to change at Newmar's discretion without prior written notice or obligation. Please see your dealer for actual samples and specifications.

©2001 Newmar Corporation. Printed in the U.S.A. (6/01)