



Go ahead. Check out our competitors. Challenger[™] is the better value. We're sure of it. This is first-class transportation and a welcome haven all rolled into one beautiful package. Comparison shopping will prove to you how well Challenger challenges the notion that genuine luxury has to cost a fortune. We dare you to find another motorhome in its price range that has all these extraordinary Challenger features:

features like this at Challenger's price ...

To make sure you don't have to leave anything behind, Challenger is equipped with multiple pass-through storage compartments.

For added protection and insulation, our exterior storage doors are a **full two inches thick** and fully insulated. All of our doors include convenient **steel paddle latches and gas pistons** to keep them open while you're loading your gear.

Challenger's stylish gelcoated front and rear fiberglass caps provide an elegant look that gives you the curb appeal of a motorhome priced much higher.

The optional driver's side door makes fuel stops a breeze. The door features a slider window and lock for greater comfort and security.

The standard awnings not only protect the slideouts from the weather, but also make it possible for you to enjoy the outdoors, rain or shine.

Challenger's low-profile engine cover minimizes the hump between the captain's chairs, making it much easier to enter and exit the cockpit.

The 12" x 12" vinyl tile floor in the kitchen is easy to keep clean. And unlike wood floor tile, it will not scratch or dent.

Challenger's convenient **ABS box in the step well** can be used as a cooler. Now you don't have to make a trip through the living room every time you want another drink.

You don't have to settle for storing everything under your motorhome; Challenger has a substantial amount of **interior storage space**, with rugged **solid-wood cabinet doors and drawers**.

Every single coach is weighed before it leaves the factory. We don't use an average, like some manufacturers, so you'll know the exact amount of cargo that your Challenger can carry.

Molded ABS dash



Driver's door



Low-profile engine cover







It's easy to keep your cooking supplies organized with Challenger's **pantry**. It has adjustable shelves and roll-out drawers so it's simple to reach items, even when they're stored in the very back.

Challenger's **electric slideout system** operates far more smoothly and dependably than hydraulic systems. For one thing, it isn't apt to leak at high or low altitudes. Plus, it isn't subject to the corrosion of hydraulic systems. Result? Very little maintenance is required for a lifetime of efficient use.

If you're one of the 75 percent of motorhomers who tow a vehicle, you'll be happy to know that most Challengers come standard with a **5,000-lb. hitch**. Use it to tow a car, a pickup, even an SUV — Challenger is built to handle it.

Four-point hydraulic leveling jacks are standard on every slideout-model Challenger. They help stabilize the coach significantly, keeping it level and eliminating side-to-side motion as people walk through the interior. This is especially important with the added weight of a slideout section.



the price. Damon wins every time. Period.

Have a laptop or notebook computer you like to take with you on your travels? Challenger gives you **computer connections** (AC/DC outlets and a modem phone jack) under the dash on the passenger's side. Now it's easier than ever to get e-mail and surf the Internet on the road or at camp!

Hand-crafted solid-oak cabinet doors with attractive cathedral-cut fascia lend an extra measure of elegance to the interior décor. All doors have strong mortise and tenon joints and a radiant finish that will stand the test of time.

For a Damon Dare checklist for easy comparison shopping, visit our web site at www.DamonRV.com. We're confident that these features put Challenger in a class of its own. So go ahead, shop around. Once you see everything that goes into a Challenger, we're confident you wouldn't dare settle for anything less.

ABS box in step well



Ample interior storage



Gigantic basement storage



Pullout pantry drawers



The Sidewalls

Sidewalls are five layers thick:

- · Exterior fiberglass
- Wood backer
- Aluminum frame
- Bead-foam insulation
- Interior wallboard

The walls are also vacuum-bond laminated for added strength and rigidity. The lamination process eliminates "soft walls," because it integrates all layers, turning them into one solid structure.

All wall openings — for doors, windows and other components — are framed in aluminum tubing with welded joints.

This further strengthens the coach body.

The Utilities ...

It's no problem to travel in all four seasons because of Challenger's heated holding tanks and fully contained plumbing systems. We've mounted the tanks horizontally, making service and maintenance easy — you don't have to cut any steel to access the tanks.

The Floor

A water-resistant, structurewood floor supports the living area in the motorhome. Framed in 1.5-inch welded steel tubing, it is insulated with solid bead-foam insulation and protected with a galvanized underbelly, which will not rust or corrode.

The Basement and Storage

The Challenger basement employs a strong, welded steel truss system. The trusses are horizontal to better distribute house-body weight. They also provide a central location for attaching the house and storage compartments. And they allow for Challenger's huge pass-through storage area.



The Roof

Challenger's roof is also vacuum-bond laminated for superior strength and rigidity.

It features an aluminum rafter support system with bowed rafters to maintain the roof's crowned shape. A crowned roof permits better water runoff, which helps prevent leaks. It also increases the insulation factor, especially around air-conditioner channels.



Dare to go anywhere: Challenger's built to take it.

What makes the difference? Advanced engineering. Computer-aided design. Innovative manufacturing techniques. And paying attention to feedback from RVers just like you.

At Damon, we also maintain consistent standards. Many other manufacturers cut corners. Not us. Every motorhome we make, whatever the price, gets built the same way — the right way — with the same high-quality materials, components and construction techniques.

Leveling jacks



Electric slideout system



AC and DC power outlets and modem jack



The Chassis

Quality construction starts with the chassis. And Challenger uses only the finest: either a Ford® or Workhorse® chassis, depending on the floor plan.










Bridgeport




Charleston



Manchester



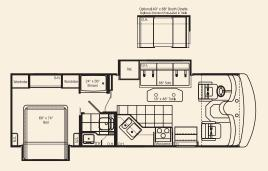
Providence



Maple

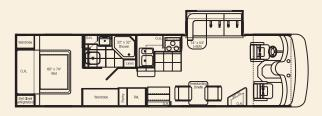


283 Living-area slideout • Bedroom slideout • Unique coffee/dining table



315 Living-area slideout • Living-area entertainment center

• Large rear pass-through storage • Large eating-area windows



328 Living-area slideout • Large rear pass-through storage

• Fully contained bath • Large kitchen counter







Daring choices ... to fit your life.

Oak



Décor

Damon's designers and engineers have created a choice of exciting interiors that not only help you feel right at home, but also lend a sense of personality to your Challenger.

Floor Plans

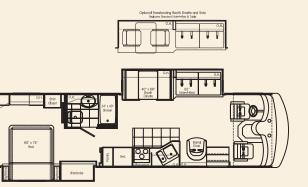
Whichever Challenger floor plan you choose, you can be sure it's thoughtfully laid out to provide the roomiest, most comfortable, most convenient mobile living experience you've ever had.

And if cargo carrying capacity is what you want, don't settle for our competitors' overweight models. Damon streamlines our chassis to give you the maximum carrying capacity.

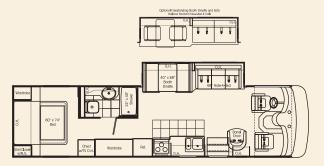
Paint

Challenger's exterior has a remarkably fluid, energized look, thanks in large part to its clean, bold, optional paint stylings.

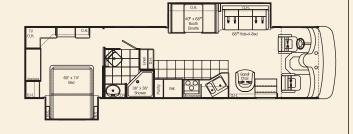
329 Living-area slideout • Bedroom slideout with large closet



335 Living-area slideout • Generous closet space



348 Living-area slideout • Bedroom slideout • Bedroom vanity • Garden tub



Bathroom	283	315	328	329	335	348
Vinyl tile	0	0	0	0	0	0
Shower with surround	S	S	S	S	S	S
Shower door	S	S	S	S	S	S
Skylight in shower	S	S	S	S	S	S
Power vent	S	S	S	S	S	S
Foot-flush toilet	S	S	S	S	S	S
Medicine cabinet	S	S	S	S	S	S
Hardwood-framed mirror	S	S	S	S	S	S
Wood-tone, T-mold countertops	S	S	S	S	S	S
Bedroom	283	315	328	329	335	348
Innerspring mattress	S	S	S	S	S	S
Upgraded innerspring mattress	0	0	0	0	0	0
Bedspread and headboard	S	S	S	S	S	S
TV area and jack	S	S	S	S	S	S
13" color TV	0	0	0	0	0	N/A
19" color TV	N/A	N/A	N/A	N/A	N/A	0
Pin-up lights	S	S	S	S	S	S
Chassis	283	315	328	329	335	348
Leveling jacks	S	S	S	S	S	S
Spare tire, wheel and bracket	S	S	S	S	S	S
Front and rear mud flaps	S	S	S	S	S	S
Radial tires	S	S	S	S	S	S
Stainless steel wheel liners	S	S	S	S	S	S
Trailer hitch (5,000 lbs.)	N/A	S	S	S	S	S
Emergency start circuit	S	S	S	S	S	S
Under-hood light	S	S	S	S	S	S
Automatic transmission with overdrive	S	S	S	S	S	S
Layer of neoprene vibration dampener	S	S	S	S	S	S
Cockpit	283	315	328	329	335	348
Molded ABS dash	S	S	S	S	S	S
Burl instrument panel	S	S	S	S	S	S
Full instrumentation	S	S	S	S	S	S
Electronically controlled dash air conditioning	S	S	S	S	S	S
AM/FM/cassette stereo	S	S	S	S	S	S
AM/FM/cassette/CD	0	0	0	0	0	0
Cruise control	S	S	S	S	S	S
Power steering	S	S	S	S	S	S
Tilt steering wheel	S	S	S	S	S	S
Map lights	S	S	S	S	S	S
Dash fans	S	S	S	S	S	S
Driver's door with slider window	0	0	0	0	0	0
Tinted wraparound windshield	S	S	S	S	S	S
Windshield privacy drape	S	S	S	S	S	S
Side-mounted power mirrors	S	S	S	S	S	S
Front-mounted power mirrors with heat	0	0	0	0	0	0
Floor mats	S	S	S	S	S	S
Reclining swivel captain's chairs	S	S	S	S	S	S
S = Standard $O = Ontional$ $N/A = Not available$ $IPO = In Place Of$						

Cockpit (con't.)	283	315	328	329	335	348
Ultra-leather captain's chairs (set of 2)	0	0	0	0	0	0
3-point, wall-mounted seat belts	S	S	S	S	S	S
Sun visors	S	S	S	S	S	S
Rosen® full-size sun visors	0	0	0	0	0	0
Backup monitor system with audio	0	0	0	0	0	0
Drink holders	S	S	S	S	S	S
Entry	283	315	328	329	335	348
Electric entrance step	S	S	S	S	S	S
Integrated entrance step	S	S	S	S	S	S
Entry-assist handle	S	S	S	S	S	S
Deadbolt door lock	S	S	S	S	S	S
Storage in stairwell	S	S	S	S	S	S
Battery access in stairwell	S	S	S	S	S	S
Exterior	283	315	328	329	335	348
Paint package	0	0	0	0	0	0
Fog lights	S	S	S	S	S	S
Wide-body design	S	S	S	S	S	S
Radius-cornered domed roof	S	S	S	S	S	S
Roof vents	S	S	S	S	S	S
Roof rack	S	S	S	S	S	S
Rear ladder	S	S	S	S	S	S
Aerodynamic front and rear fiberglass caps	S	S	S	S	S	S
Contoured front integrated bumper	S	S	S	S	S	S
Automotive-style rear bumper	S	S	S	S	S	S
Awning rail	S	S	S	S	S	S
Side-mounted patio awning (Awnings not available on wide-body models in some locations. Check local regulations for						
applicable laws.)	S	S	S	S	S	S
Side-mounted awning over slideout	S	S	S	S	S	S
Entry-assist handle	S	S	S	S	S	S
White smooth fiberglass exterior with	C		_		_	
deluxe graphics	S	S	S	S	S	S
Upgraded gelcoated sidewall	0 S	0 S	0 S	0 S	0 S	0 S
Locking exterior storage doors White-trimmed, radius-topped entrance door	S	S	S	S	S	S
White-framed, radius-corner slider windows	S	S	S	S	S	S
Dual-pane windows	0	0	0	0	0	0
Porch light	S	S	S	S	S	S
Easy-to-clean, lighted, rotocast		J	,	3	J	J
storage compartments	S	S	S	S	S	S
Full basement pass-through storage	S	S	S	S	S	S
Gas spring supported storage doors	S	S	S	S	S	S
RVQ grill	0	0	0	0	0	0
Kitchen	283	315	328	329	335	348
Refrigerator: flush-mounted, double-door	S	S	S	S	S	S

Kitchen (con't.)	283	315	328	329	335	348
Refrigerator: solid-wood front (oak or maple)	0	0	0	0	0	0
3-burner range and oven	S	S	S	S	S	S
Folding range cover	S	S	S	S	S	S
Microwave oven	S	S	S	S	S	S
Lighted power range hood	S	S	S	S	S	S
Monitor panel with LPG readout	S	S	S	S	S	S
Double-bowl sink with oversized dish bowl	S	S	S	S	S	S
Sink cover	S	S	S	S	S	S
Pantry	N/A	S	S	N/A	N/A	S
Wood-tone, T-mold countertops	S	S	S	S	S	S
Solid-wood cabinet doors throughout (flat-panel lower, raised-panel upper) (oak or maple)	S	S	S	S	S	S
12" x 12" vinyl tile flooring	S	S	S	S	S	S
Wood-plank flooring (oak or maple)	0	0	0	0	0	0
Booth dinette with padded top	0	N/A	S	S	S	S
Freestanding dinette with 2 chairs	N/A	S	0	0	0	0
2 folding chairs (available with	IN/A	3	U	U	U	0
freestanding dinette only)	N/A	0	0	0	0	0
Mini blinds	S	S	S	S	S	S
Wallpaper border	S	S	S	S	S	S
Fire extinguisher	S	S	S	S	S	S
Fantastic® power vent	0	0	0	0	0	0
Living Area	283	315	328	329	335	348
		0.0	020	02,	000	0.0
Barrel chair(s)	NI/Δ	N/A	0	ς	ς	ς
Barrel chair(s) Sofa hed	N/A S	N/A N/A	0 S	S N/A	S N/A	S N/A
Sofa bed	S	N/A	S	N/A	N/A	N/A
Sofa bed Hide-a-bed	S N/A	N/A N/A	S N/A	N/A S	N/A S	N/A S
Sofa bed Hide-a-bed L-shape sofa	S N/A N/A	N/A N/A S	S N/A N/A	N/A S N/A	N/A S N/A	N/A S N/A
Sofa bed Hide-a-bed L-shape sofa Lambrequin window treatments	S N/A N/A S	N/A N/A	S N/A	N/A S	N/A S	N/A S
Sofa bed Hide-a-bed L-shape sofa Lambrequin window treatments Day/night shades (except kitchen)	S N/A N/A	N/A N/A S S	S N/A N/A S	N/A S N/A S	N/A S N/A S	N/A S N/A S
Sofa bed Hide-a-bed L-shape sofa Lambrequin window treatments Day/night shades (except kitchen) 100% nylon carpeting with stain	S N/A N/A S	N/A N/A S S	S N/A N/A S	N/A S N/A S	N/A S N/A S	N/A S N/A S
Sofa bed Hide-a-bed L-shape sofa Lambrequin window treatments Day/night shades (except kitchen)	S N/A N/A S S	N/A N/A S S	S N/A N/A S S	N/A S N/A S	N/A S N/A S	N/A S N/A S
Sofa bed Hide-a-bed L-shape sofa Lambrequin window treatments Day/night shades (except kitchen) 100% nylon carpeting with stain treatment and padding	S N/A N/A S S	N/A N/A S S	S N/A N/A S S	N/A S N/A S	N/A S N/A S	N/A S N/A S
Sofa bed Hide-a-bed L-shape sofa Lambrequin window treatments Day/night shades (except kitchen) 100% nylon carpeting with stain treatment and padding 19" color TV in cockpit overhead with full-function remote, antenna booster and jack 25" color TV in entertainment center with full-function remote,	S N/A N/A S S S	N/A N/A S S S S	S N/A N/A S S S	N/A S N/A S S	N/A S N/A S S	N/A S N/A S S
Sofa bed Hide-a-bed L-shape sofa Lambrequin window treatments Day/night shades (except kitchen) 100% nylon carpeting with stain treatment and padding 19" color TV in cockpit overhead with full-function remote, antenna booster and jack 25" color TV in entertainment center with full-function remote, antenna booster and jack	S N/A N/A S S S S	N/A N/A S S S N/A	S N/A N/A S S S	N/A S N/A S S S N/A	N/A S N/A S S S	N/A S N/A S S S N/A
Sofa bed Hide-a-bed L-shape sofa Lambrequin window treatments Day/night shades (except kitchen) 100% nylon carpeting with stain treatment and padding 19" color TV in cockpit overhead with full-function remote, antenna booster and jack 25" color TV in entertainment center with full-function remote, antenna booster and jack Video package (VCR and control center)	S N/A N/A S S S S	N/A N/A S S S N/A S O	S N/A N/A S S S N/A O	N/A S N/A S S S N/A O	N/A S N/A S S S N/A O	N/A S N/A S S S N/A O
Sofa bed Hide-a-bed L-shape sofa Lambrequin window treatments Day/night shades (except kitchen) 100% nylon carpeting with stain treatment and padding 19" color TV in cockpit overhead with full-function remote, antenna booster and jack 25" color TV in entertainment center with full-function remote, antenna booster and jack Video package (VCR and control center) Decorator clock and mirror	S N/A N/A S S S S S	N/A N/A S S S N/A S O S	S N/A N/A S S S N/A O S	N/A S N/A S S S N/A S	N/A S N/A S S S N/A S S	N/A S N/A S S S N/A S
Sofa bed Hide-a-bed L-shape sofa Lambrequin window treatments Day/night shades (except kitchen) 100% nylon carpeting with stain treatment and padding 19" color TV in cockpit overhead with full-function remote, antenna booster and jack 25" color TV in entertainment center with full-function remote, antenna booster and jack Video package (VCR and control center) Decorator clock and mirror Fabric ceiling	S N/A N/A S S S S S N/A O S S	N/A N/A S S S N/A S S S S S	S N/A N/A S S S N/A O S S	N/A S N/A S S S S N/A O S	N/A S N/A S S S N/A S S	N/A S N/A S S S N/A O S S
Sofa bed Hide-a-bed L-shape sofa Lambrequin window treatments Day/night shades (except kitchen) 100% nylon carpeting with stain treatment and padding 19" color TV in cockpit overhead with full-function remote, antenna booster and jack 25" color TV in entertainment center with full-function remote, antenna booster and jack Video package (VCR and control center) Decorator clock and mirror	S N/A N/A S S S S S	N/A N/A S S S N/A S O S	S N/A N/A S S S N/A O S	N/A S N/A S S S N/A S	N/A S N/A S S S N/A S S	N/A S N/A S S S N/A S
Sofa bed Hide-a-bed L-shape sofa Lambrequin window treatments Day/night shades (except kitchen) 100% nylon carpeting with stain treatment and padding 19" color TV in cockpit overhead with full-function remote, antenna booster and jack 25" color TV in entertainment center with full-function remote, antenna booster and jack Video package (VCR and control center) Decorator clock and mirror Fabric ceiling Utilities Air conditioner: 13,500-BTU ducted central (front)	S N/A N/A S S S S S S S S S S S S S S S S S S S	N/A N/A S S S N/A S S S S S	S N/A N/A S S S N/A O S S	N/A S N/A S S S S N/A O S	N/A S N/A S S S N/A S S	N/A S N/A S S S N/A O S S
Sofa bed Hide-a-bed L-shape sofa Lambrequin window treatments Day/night shades (except kitchen) 100% nylon carpeting with stain treatment and padding 19" color TV in cockpit overhead with full-function remote, antenna booster and jack 25" color TV in entertainment center with full-function remote, antenna booster and jack Video package (VCR and control center) Decorator clock and mirror Fabric ceiling Utilities Air conditioner: 13,500-BTU ducted central (front) Air conditioner: 15,000-BTU ducted central	S N/A N/A S S S S S S S S S S S S S S S S S S S	N/A N/A S S S S N/A S O S S S	S N/A N/A S S S S S S S S S S S S S S S S S S S	N/A S N/A S S S S S S S S S S S S S S S S S S S	N/A S N/A S S S S S S S S S S S S S S S S S S S	N/A S N/A S S S N/A O S S 348
Sofa bed Hide-a-bed L-shape sofa Lambrequin window treatments Day/night shades (except kitchen) 100% nylon carpeting with stain treatment and padding 19" color TV in cockpit overhead with full-function remote, antenna booster and jack 25" color TV in entertainment center with full-function remote, antenna booster and jack Video package (VCR and control center) Decorator clock and mirror Fabric ceiling Utilities Air conditioner: 13,500-BTU ducted central (front) Air conditioner: 15,000-BTU ducted central upgrade (front)	S N/A N/A S S S S S S S S S S S S S S S S S S S	N/A N/A S S S S N/A S O S S S	S N/A N/A S S S S S S S S S S S S S S S S S S S	N/A S N/A S S S S S S S O	N/A S N/A S S S S N/A O S S 335	N/A S N/A S S S S N/A O S S 348
Sofa bed Hide-a-bed L-shape sofa Lambrequin window treatments Day/night shades (except kitchen) 100% nylon carpeting with stain treatment and padding 19" color TV in cockpit overhead with full-function remote, antenna booster and jack 25" color TV in entertainment center with full-function remote, antenna booster and jack Video package (VCR and control center) Decorator clock and mirror Fabric ceiling Utilities Air conditioner: 13,500-BTU ducted central (front) Air conditioner: 15,000-BTU ducted central	S N/A N/A S S S S S S S S S S S S S S S S S S S	N/A N/A S S S S N/A S O S S S	S N/A N/A S S S S S S S S S S S S S S S S S S S	N/A S N/A S S S S S S S S S S S S S S S S S S S	N/A S N/A S S S S S S S S S S S S S S S S S S S	N/A S N/A S S S S S S S S S S S S S S S S S S S

Utilities (con't.)		28	3 3	315	328	329	335	348
	ctronic ignition			710	320	327	333	310
	Furnace: 35,000-BTU electronic ignition, floor-ducted			S	S	S	S	S
Water heater: 6-gallon gas	with electronic	S ianition S		S	S	S	S	S
0 0	Water heater bypass kit			S	S	S	S	S
Pre-wired for generator with auto changeover		S Jeover S		S	S	S	S	S
	Generator: 5.0 kW Generac® Impact			0	0	0	0	0
	Generator: 5.5 kW Onan® Marquis			Ü	J	O	Ü	0
Gold™ (requires 50-a		0		0	0	0	0	0
Generator: 7.0 kW Onan	•							
	Gold™ (requires 50-amp service)			0	0	0	0	0
· · · · · · · · · · · · · · · · · · ·	Converter: solid-state 45-amp, 12-volt			S	S	S	S	S
12-volt demand water pu	12-volt demand water pump			S	S	S	S	S
Dual 6-volt auxiliary batt	-	S		S	S	S	S	S
Electronic battery distrib	ution center	S		S	S	S	S	S
Battery disconnect		S		S	S	S	S	S
30-amp, 120-volt service	;	S		S	S	S	S	S
50-amp, 120-volt service)							
(N/A with 5.0 kW Gen	erac® generato	r) 0		0	0	0	0	0
Exterior GFCI receptacle		S nks S		S	S	S	S	S
Enclosed heated potable	Enclosed heated potable and holding tanks			S	S	S	S	S
City water hookup		S		S	S	S	S	S
Telephone hookup		S		S	S	S	S	S
Cable TV/satellite hookup		S		S	S	S	S	S
Pre-wired for roof-moun	ted satellite dis	h S		S	S	S	S	S
Exterior shower		0		0	0	0	0	0
Carbon monoxide detect	or	S		S	S	S	S	S
LP gas detector		S		S	S	S	S	S
Smoke detector		S		S	S	S	S	S
Weights and Measure	s 283	315	3	28	329	3	35	348
Chassis	W/F*	W/F*	W	/F*	W/F*	W	//F*	W/F*
Wheelbase	178"	216.5"	2	78"	216.5"	21	6.5"	228"
GVWR (lbs.)	18k/20.5k	20.7k/20.5		/20.5k	20.7k/20		k/20.5k	20.7k/22k
GCWR (lbs.)	21k/26k	26k/26k		/26k	26k/26		k/26k	26k/26k
Overall length	28'1"	33'9"		3'9"	33'9"		4'7" 01"	36'
Overall width Overall height with A/C	101" 11'7"	101" 11'7"		01" L'7"	101" 11'7"		01" 1'7"	101" 12'/11'9"
Fresh water sys. (appx. of		75		50	60		75	75
Gray-water (appx. gal.)	50	50		50	50		50	50
Black-water (appx. gal.)	50	50		50	50		50	50
LP (lbs.)	103.5	103.5	10	3.5	103.5	103.5		103.5
Sleeping capacity	4	4		4	4		4	4
Std. wt. (appx. lbs.)	13759/14329	15986/1523						6999/16329
Exterior storage (cu. ft.)	71	120		22	152		58	167
Interior drawer/capacity (cu	J. π.) 14/8	23/12	21	/13	13/9	14	1/15	23/15

The weights listed are for units with full fuel tanks and no options. *Workhorse*/Ford*

