

CHEETAH 2005

Live out loud.










NOW, YOU CAN KICK UP YOUR HEELS A LITTLE HIGHER.

That's because this year, we've raised the ceiling height to give you more interior space than ever before. Plus, we've added many new decorative touches, including newly styled slide-out trim with fluted accents, new satin nickel cabinetry hardware and light fixtures, and new designer carpeting. Above, you can see the spacious comfort of the cockpit, with soft touch vinyl seats or the option of our exclusive Ultraleather™ seats — for the perfect combination of plush styling and remarkable durability. So go ahead. Dance a tango. Twirl a baton. Or simply stretch out for your morning yoga routine. In a Cheetah, anything's possible.





THIS IS WHERE THE FUN BEGINS.

Each year, our designers bring you a wide selection of exciting color schemes. And 2005 is no exception. Deluxe full-body paint and distinctive graphics give the Cheetah a commanding presence on the road. While inside the coach, you'll enjoy beautifully coordinated fabrics and your choice of three stunning cabinet styles.

Painted Desert



Joppa Road



Shangri-La

Carpet Bedspread

Dinette

Sofa



BETTER
STAIN
PROTECTION

Manufactured in, not added on. For added protection against stains, Dupont Teflon* soil repellant is applied to virtually all upholstery fabric during the finishing process for superior coverage.*

* Brand and application of upholstery fabric protection may vary depending on date recreational vehicle was manufactured.

Grasslands



Island Paradise by Nautica





Painted Desert



Joppa Road





Autumn Cherry (Option)



Maple



(Option)





Shangri-La



Grasslands



NEW DESIGNER DECOR

Island Paradise by Nautica

CHEETAH FLOORPLANS

Safari craftsmanship. At Safari, we're always giving you more of what you want in a coach — and less of last year's thinking. Take our floorplans. They come straight from you to the drawing board — they're livable, up-to-date and loaded with options. The 2005 Cheetah offers seven imaginative floorplans from which to choose, including double, triple and quad slide-outs, as well as a bath-and-a-half model.



34SKT

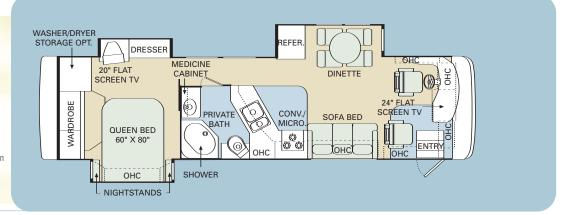
OPTIONS

Home Theater System with DVD Player Stereo VCR in Living Area Combination Washer/Dryer

Curbside Furniture:

Wraparound Computer Table with
Ultraleather™ Euro-Recliner
Fabric Hide-A-Bed Sofa with Air Mattress
Fabric Wonder Bed with Drawer
Fabric Electric Sofa
Ultraleather™ J-Lounge with Drawer
Ultraleather™ Euro-Recliner with Ottoman

Bathtub



36PDD

OPTIONS

Home Theater System with DVD Player Stereo VCR in Living Area Combination Washer/Dryer

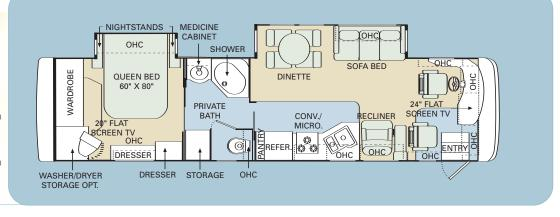
Roadside Furniture:

Fabric Hide-A-Bed Sofa with Air Mattress Fabric Wonder Bed with Drawer Fabric Electric Sofa Ultraleather™ Euro-Recliner with Ottoman Wraparound Computer Table with Ultraleather™ Euro-Recliner

Curbside Furniture:

Ultraleather™ Euro-Recliner with Ottoman

Booth Dinette Bathtub



38PDQ

OPTIONS

Home Theater System with DVD Player Stereo VCR in Living Area Combination Washer/Dryer

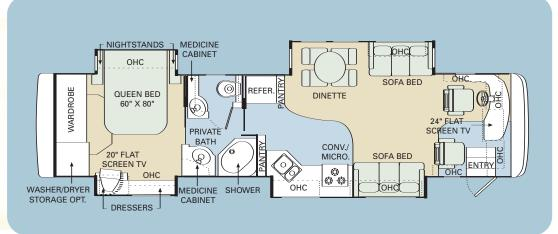
Roadside Furniture:

Fabric Wonder Bed with Drawer Fabric Electric Sofa Ultraleather™ Euro-Recliner with Ottoman

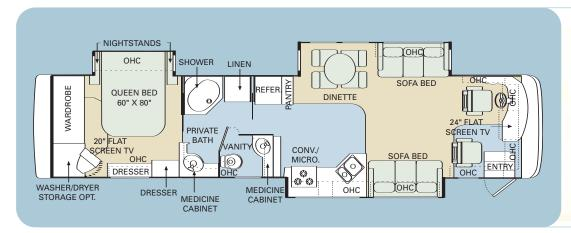
Curbside Furniture:

Wraparound Computer Table with
Ultraleather™ Euro-Recliner
Fabric Hide-A-Bed Sofa with Air Mattress
Fabric Wonder Bed with Drawer
Fabric Electric Sofa
Ultraleather™ J-Lounge with Drawer

Booth Dinette Bathtub







40PBT

OPTIONS

Home Theater System with DVD Player Stereo VCR in Living Area Combination Washer/Dryer


Roadside Furniture: Fabric Hide-A-Bed Sofa with Air Mattress Fabric Wonder Bed with Drawer

rabric wonder bed with Drawer Fabric Electric Sofa Ultraleather™ Euro-Recliner with Ottoman Wraparound Computer Table with Ultraleather™ Euro-Recliner

Curbside Furniture:

Fabric Wonder Bed with Drawer Fabric Electric Sofa Ultraleather™ J-Lounge with Drawer

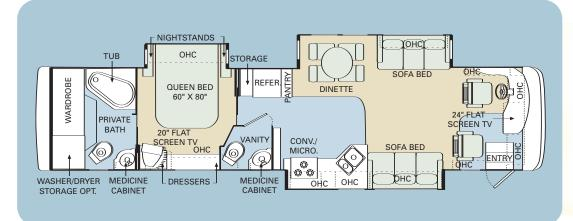
Booth Dinette Bathtub



CHEETAH FLOORPLANS

www.safarimotorcoaches.com





40DST

OPTIONS

Home Theater System with DVD Player Stereo VCR in Living Area Combination Washer/Dryer

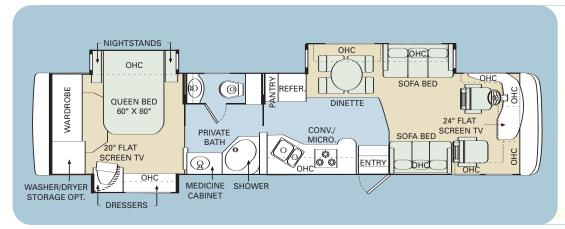
Roadside Furniture:

Fabric Hide-A-Bed Sofa with Air Mattress Fabric Wonder Bed with Drawer Fabric Electric Sofa Ultraleather™ Euro-Recliner with Ottoman Wraparound Computer Table with Ultraleather™ Euro-Recliner

Curbside Furniture:

Fabric Wonder Bed with Drawer Fabric Electric Sofa Ultraleather™ J-Lounge with Drawer

Booth Dinette



40PRTS

OPTIONS

Home Theater System with DVD Player Stereo VCR in Living Area Combination Washer/Dryer

Roadside Furniture:

Fabric Hide-A-Bed Sofa with Air Mattress
Fabric Wonder Bed with Drawer
Fabric Electric Sofa
Ultraleather™ Euro-Recliner with Ottoman
Wraparound Computer Table with
Ultraleather™ Euro-Recliner

Curbside Furniture:

Fabric Wonder Bed with Drawer Ultraleather™ J-Lounge with Drawer

Booth Dinette Bathtub

PLENTY OF ROOM TO GROW.

We know how you love to collect souvenirs along the way. That's why we're constantly finding ways to expand storage capacity. New side-hinged baggage doors give you easy access to the Cheetah's roomy storage spaces. And this year, you have the option of a new slide-out storage tray for the pass-through compartment.



Body Construction

Standard Features

Alumaframe® Superstructure

Steel Cage Cockpit Construction

Peaked Aluminum Roof with Fiberglass Insulation

All-Season Foam Insulated Roof

Smooth Gel Coat Fiberglass Exterior Walls

Front Molded Fiberglass Cap

Rear Molded Fiberglass Cap with Integrated Air Intake

Two-Piece Windshield

One-Piece Generator Access Door

Rear Engine Doors Struts

Fiberglass Engine Cover

Aluminum Framed Floor on Steel Trusses

Laminated Structurwood™ Flooring

Electric Flush Mount Stepwell Cover

Interior Paneling with 3/4" Foam Insulation

Foam Insulated Floor Framing with 3-Ply Underbelly

Power Heated Remote Exterior Mirrors

Headlamp with Turn Signal

Fog Lights

Taillights

Pilot and Co-Pilot Cup Holders

Flush Mount Metal Fuel Doors

Streamlined Baggage Doors with Integrated Single Handle Latches; New Hinge System

One-Piece Polyethylene Pass-Through Storage Compartment

Wheel Mud Flaps

Deluxe Full-Body Paint

Interior Entry Step Storage

Undercoating

Options

3M® Film Front Mask

Chrome Power Heated Remote Mirrors

Mura

Roof Ladder

Full-Length Safari Mud Flap

Storage Bay Slide-Out Tray — Pass-Through

Cockpit

Standard Features

Automotive Dash with Carbon Fiber Weave Instrumentation Panel

Silver Gauges with Black Lettering and Gun Metal Bezels

Color Rear Vision System with Audio

Dash 12V Chassis Battery Gauge

In-Dash AM/FM CD Player with Six Speakers

CB Prep

Multi-Positioned Sunvisors

Adjustable Brake and Accelerator Pedals

110V, 12V and Phone Outlet

Tilt/Telescopic Steering Wheel

Intermittent Windshield Wipers

Audible Turn Signals

Low Coolant Warning Light and Buzzer

Power Steering

Cruise Control Light on Dash

Roof-Mounted Dual Trumpet Air Horns

Soft Touch Vinyl Pilot/Co-Pilot Seats

6-Way Power Pilot Seat

Carpet Driver and Passenger Floor Mats

Privacy Curtain

Options

Six-Way Power Co-Pilot Seat

Six-Wav Power Co-Pilot Seat with Power Footrest

Illtraleather™ Pilot/Co-Pilot Seats

Power Sunvisors

10 Disc CD Changer

CB Radio with Antenna

Side Window Pull-Down Sunscreens

Appliances & Accessories

Standard Features

Double-Door Refrigerator

High-Output Three-Burner Cooktop without Oven

Removable Solid Surface Range Covers

Spacesaver Convection Microwave

24" Flatscreen CRT Color Stereo TV with Remote Control in Living Area

Living Area Stereo TV Wired through Ceiling Speakers

20" Flatscreen CRT Color Stereo TV with Remote in Bedroom Area

TV Antenna with Video Switching Box and Booster

Exterior Hook-Ups for DSS Dish and Cable

Digital Satellite System Prep

Cable TV Hook-Up and Telephone Jacks

Exterior Gas Line Hook-Up Prep for LP Accessories Washer/Dryer Prep

Options

Large Four-Door Refrigerator with Ice Maker (N/A with Pantry) (N/A: 34SKT)

10 Cu. Ft. Refrigerator with Ice Maker (34SKT

High-Output Three-Burner Range with Oven

Combination Washer/Dryer

Home Theater System with DVD Player

DVD Player in Living Area

Stereo VCR in Living Area

Interior

Standard Features

Alder Cabinetry

Solid Wood Raised Panel Cabinet Doors

Hardwood Cabinet End Panels

Flat Panel Doors on Refrigerator

Crown Molding in Bedroom and Living Area

Heavy-Duty Ball Bearing Drawer Guides

Satin Nickel Cabinetry Hardware and Bath Accessories

Decorative Wallboard

Wallpaper Border in Bath

Solid Surface Kitchen Countertop with Stainless Steel Sink with Two Sink Covers

Solid Surface Kitchen Countertop Extension (N/A: 34SKT, 40PBT)

Tip-Out Tray under Kitchen Sink

Solid Surface Backsplash with Beveled Mirrors in Kitchen

Trash Can in Kitchen Base Cabinet

Solid Surface Bathroom Countertop with Integrated Sink

Kitchen Overhead Cabinets with Adjustable Shelf

Roll-Out Pantry next to Two-Door Refrigerator (N/A with Four-Door Refrigerator)(N/A: 34SKT)

Toe Kicks in Kitchen and Lavatory

Sink and Stovetop Cover Storage Area inside Kitchen Base Cabinet

Ceramic Tile Flooring in Kitchen and Bathroom

Designer Carpeting in Living Area and Bedroom

Tile Flooring in Front of Washer/Dryer Area

Carpeted Engine Cover

Soft Touch Padded Vinyl Ceiling

Decorative Slide-Out Fascia with Fluted Accents

Fabric Valances Throughout

Medicine Cabinet with Adjustable Shelves

Bathroom Lavatory Mirror

Towel Bars in Bathroom

Two Towel Rings in Bathroom

Oversized Rear Wardrobe Closet with Satin Nickel

Mirrored Door Frames

Decorative Fabric Headboard

Bedroom Dresser with Hardwood Top and Furniture

Style Legs (N/A: 36PDD, 40PBT)

Bedroom Dresser with Hardwood Top and Furniture Style Legs with Integrated Clothes Hamper (40DST)

Bedspread, Pillow Shams and Decorative Pillows

Mini Blinds Throughout

Soil Repellant on Fabric, Teflon® Fabric Protection

Options

Decor Choices: Painted Desert, Joppa Road,

Shangri-La, Grassland

Designer Decor Choice: Island Paradise by Nautica

Wood Choices: Autumn Cherry and Maple

Raised Panel Doors on Refrigerator

Day/Night Pleated Shades in Living Area with

Entry Floor to Match Kitchen

aminated Plank Flooring in Kitchen and Bath

Furniture

Standard Features

Round Hardwood Dinette Table with Two Chairs and Two Folding Chairs

Roadside Furniture: Fabric Sleeper Sofa with Drawer (N/A: 34SKT)

(N/A: 36PDD, 40SRT)

Curbside Furniture: Fabric Recliner (36PDD, 40SRT)

Curbside Furniture: Fabric Sleeper Sofa with Drawer

Queen Bed with Hardwood Nightstands

Options

Electrical Systems & Lights

Standard Features

50 Amp 120V Distribution Panel and Power Cord

Onan® 8.0 kW Quiet Diesel Generator on Manual Slide-Out with Auxiliary Start Switch

Four 6V Deep Cycle House Batteries

Two 12V Heavy-Duty Chassis Batteries

Battery Disconnect Switch at Front Door

Battery Boost Switch in Cockpit

2,000 Watt Inverter

Porch Light

Lighted Exterior Power Entry Step

Lighted Interior Entry Steps

Lights in Outside Storage Compartments

120V Receptacles in Outside Storage Compartment

Underhood Utility Light

Computer Hook-Up with Phone Jack in Dinette Area

Systems Control Center in Hallway

Pilot and Co-Pilot Map Lights

Fluorescent Light under Kitchen Overhead

Fluorescent Ceiling Lights Throughout

Fluorescent Ceiling Lights inside Living Area

Slide-Out House

Decorative Framed Galley Fluorescent Light

Satin Nickel Decorative Lighting in Living Room,


Dinette and Bath

Halogen Lights with Dimmer Control under Living Room, Dining Room and Bedroom Dresser Overhead Cabinets

Options

www.safarimotorcoaches.com

Visit our website for the latest Safari news, product details, rally information and much more.



Heating, Vents & Air Conditioning

Standard Features

Dual 13.5M BTU Roof Air Conditioners with Ducted Air and Digital Thermostat Control

Electronic Ignition Furnace: 40M BTU (34SKT, 36PDD, 40SRT, 40PRTS)

Dual Zone Electronic Ignition Furnaces Two 25M BTU (38PDQ, 40PBT, 40DST)

Electronic AC/Heat Climate Control System

In-Floor Ducted Heating System 12V Attic Fan in Kitchen 12V Roof Vents in Bath and Private Bath 12V Heater in Wet Bay

Options

Dual 13.5M BTU Roof Air Conditioners with Ducted Air, Heat Pumps and Digital Thermostat Control

Plumbing & LP Systems

Standard Features

Demand Water System and Water Pump

10 Gallon LP Gas/Electric Water Heater with Electronic Ignition, DSI

Single Lever Kitchen Faucet with Pull-Out Sprayer

Separate Chrome Faucet for Filtered Water

Single Handle Satin Nickel Bath Faucet

Single Handle Satin Nickel Shower Faucet

Water Heater Bypass Valve

Water Pump Switch in Wall Monitor Panel, Service Bay and Bath

China Toilet

China Toilet Thetford Silent Plus (40DST)

Outside Shower with Hot and Cold Water

No-Fuss Flush Holding Tank Rinsing System

Gravity and Pressurized Water Fill

Insulated Systems Compartment with Easy Access to Hook-Up

Contained Storage Area for Sewer Hose

One-Piece Shower (N/A: 40DST)

Bathtub (40DST)

Satin Aluminum Shower Door Frame with Decorative Glass

Options

RV Sani-Con Tank Drainage System Power Water Hose Reel Electric Automatic Winterization Bathtub (Standard on 40DST)

Windows, Doors & Awnings

Standard Features

Radius Flush Mount Dual Pane Safety Glass Dark Tinted Slider Windows

Front Entry Door with Removable Screen and Anti-Skid Steps

Interior and Exterior Grab Handles

Acrylic Patio Awning with Metal Cover

Topper Slide-Out Awnings Living Area and Bedroom

Skylight in Kitchen with Protected Shade Tinted Skylight in Bathroom with Protecta Glaze

Options

Front Door Awning
Automatic Patio Awning
Bedroom Window Awning on Sidewall

Safety

Standard Features

Fire Extinguisher

Deadbolt Lock on Entrance Door

120V GFI Protected Circuit

LP Gas Detector

Smoke Detector

Carbon Monoxide Detector
Driver and Passenger Three-Point Integrated Seat Belts
Third Brake Safety Light
Egress Windows

Chassis, Engine & Suspension

Standard Features

Roadmaster Raised Rail RR4R-Series Chassis

Caterpillar® C7 350 Electronic Engine with Allison® 3000 MH 6-Speed World Transmission and Electronic Shifter

Aluminum Rear Mount Radiator with CAC Cooler

Engine Displacement: 7.2L (441 Cu. In.)

Torque: 860 lbs./ft. Max. Net at 1,600 RPM

Dual Fuel Fill

160 Amp Alternator

Rear Axle Ratio: 4.30:1

Radial Tires 275/70R/22.5 G670RV

Stainless Steel Wheel Simulators

Four Gas Shock Absorbers

Four Air Bags

Anti-Lock Air Braking System with Full Air Brakes (Drum)


Automatic Traction Control Exhaust Braking System Auto Slack Adjusters on Brakes Transmission Temperature Gauge Air Cleaner Restriction Indicator Fuel and Water Separator Remote Transmission Fill

Engine Block Heater

Manual Hydraulic Leveling System

10,000 Lb. Hitch Receiver with Seven Point Connector

Options



by our distinctive optional wildlife murals. Each mural is hand-painted by Dame family craftsmen, and you have your choice of hundreds of designs. Or if you prefer, custom designs are also available.

weights & measurements

Weight Rating (Lbs.)	34SKT	36PDD	38PDQ	40PBT	40SRT	40DST	40PRTS
Gross Vehicle	32,000	32,000	32,000	32,000	32,000	32,000	32,000
Gross Combined*	42,000	42,000	42,000	42,000	42,000	42,000	42,000
Gross Axle (Front)	12,000	12,000	12,000	12,000	12,000	12,000	12,000
Gross Axle (Rear)	20,000	20,000	20,000	20,000	20,000	20,000	20,000
Measurements							
Wheelbase	204"	228"	252"	270"	270"	270"	270"
Overall Length	35′ 1″	37′ 1″	39′ 1″	40′ 7″	40′ 7″	40′ 7″	40′ 7″
Height (with A/C)	12′ 6″	12′ 6″	12' 6"	12′ 6″	12′ 6″	12′ 6″	12′ 6″
Interior Height	81"	81"	81"	81"	81"	81"	81"
Interior Width	94.5"	94.5"	94.5"	94.5"	94.5"	94.5"	94.5"
Exterior Width	100.5"	100.5"	100.5"	100.5"	100.5"	100.5"	100.5"
Tank Capacities** (Gal.)							
Water Heater	10	10	10	10	10	10	10
Gray Tank	55	55	55	55	55	55	55
Black Tank	39	39	39	39	39	39	39
Fresh Tank	95	95	95	95	95	95	95
LP Tank***	38	38	38	38	38	38	38
	90	90	90	90	90	90	90

- * Towing capacity is limited by GCWR; your vehicle's towing capacity is the difference between the GCWR and the actual vehicle weight, including all water, fuel, passengers and cargo. Your towed vehicle should be equipped with auxiliary brakes if the weight of the towed vehicle exceeds 1,000 lbs. Consult your Owner's Manual for further towing information.
- ** All tank capacities are estimated based upon calculations provided by the tank manufacturers and represent approximate capacities.

 The actual "usable capacity" may be greater or less than the estimated capacities based upon fabrication and installation of the tanks.
- *** Actual filled LP capacity is 80% of listing due to safety shut-off required on tank.

Due to the large variety of options and floorplan arrangements available to our customers, actual weights for each unit can differ significantly. Safari provides a weight sticker on each unit we produce which includes that unit's tank capacities and approximate weight. Consult your local Safari dealer for unit availability and further information. The information printed in this brochure reflects product design, fabrication, and component parts at the date of printing. The manufacturer reserves the right, at any time, to make changes in product design or material or component specifications as its sole option, without notice. This includes the substitution of components of a different brand or trade name, which will result in comparable performance. All information printed in this brochure is subject to change after the date of printing. Some features shown or mentioned in this brochure are optional and may only be available in selected floorplans. Photographs may show props or decorations that are not standard equipment on Safari models. Safari, the Safari logo and its design, are registered trademarks. All other products and company names are trademarks and/or registered trademarks of their respective holders.

While the color of the motorhome's exterior and the interior fabrics depicted in this sales brochure are fair and reasonable depictions, the colors depicted may not be an exact match of the actual colors because of the variances in photo-processing and variances caused by inserting the photographs within the sales brochure. Due to product improvements, changes during the model year and/or transcription errors that may occur, information represented within this brochure may not be accurate at the time of your purchase. If certain information is significant to your purchasing decision, please confirm the information with your dealer prior to submitting your order.

The actual overall length of the recreational vehicle may differ from that indicated in the brochure due to variances in the manufacturing process and/or installed components. The actual length may be greater or less than that indicated.