









With automotive exterior lines and innovative interior patio door the New Fuzion is "More Than A Garage". Boasting a stylish modern interior with custom furniture and cabinetry the Fuzion has a look that is unparalleled. One look at the Fuzion is enough to get your heart racing. Being the "Hottest Brand in the Industry" is a Fuzion standard.










FZ390 Bedroom in Titanium Decor

FZ390 Bedroom Entertainment Center

DECOR OPTIONS

Our decors form the foundation for Fuzion's carefully coordinated interiors. Modern upholstery, drapery, fabrics, designer hardware, fashionable window treatments, walls & countertops in the latest colors and materials.









BRUSHED NICKEL


ONYX

SANTA FE

TITANIUM







FIFTH WHEEL FEATURES

















- Tinted "Frameless" Windows
- **B** Dual Lighted Awnings
- Frame Welded Tie-Downs
- Entertainment Package 40" LED TV, Sound Bar, Blue Ray DVD Player, Stereo
- 6 Point Hydraulic Level Up
- F Central Vac System
- **G** Full Extension Ball Bearing Drawer Guides
- **H** Security Light
- Upgraded Memory Foam Mattress
- **J** Dual A/C's with Climate Control
- **K** 5 Function Remote Control
- Gas Strut on Entry Doors
- M Central Hook-Up Convenience Center
- N ALL NEW Aluminum Wheels
- Exterior HD TV available on the new 390
- P Diamond Plate Protection on Garage Sidewalls

FIFTH WHEEL FEATURES

FUZION PATIO SYSTEM

Fuzion's ramp converts to a patio complete with electric awning and side railing. The patio is integrated into the ramp door for easy set up. Designed for quick assembly and disassembly.



- Light weight, rear gate 3,000
 capacity w/ spring assist
- 2. Electric rear stabilizer jacks
- 3. Dove tail storage bin
- 4. Tuff ply flooring in garage
- 5. 16" E-rated radial tires
- 6. Aluminum wheels
- 7. 7,000 lb. axles
- 8. 15,000 BTU A/C
- 9. 3/8" OSB roof decking
- 10. Rolled fiberglass insulation
- 11. 5" wood trusses 16" on center
- 12. Aluminum wrapped A/C duct

- 13. Aluminum radius roof transition molding
- 14. Vented attic
- 15. Dual Electric awnings
- 16. Expanded Polystyrene (EPS) Block Foam Insulation in Sidewalls
- 17. 2" double welded aluminum wall studs
- 18. 5/8" one piece decking in living area
- 19. 3" welded aluminum floor
- 20. Fluted polypropylene enclosed underbelly
- 21. Double layer luan w/ staggered seams
- 22. High-gloss exterior
- 23. Optional 6-Point Level Up by Lippert
- 24. Front cap designed for better turning radius
- 25. Hitch vision

- 26. 102" Wide-body
- 27. 10" or 12" Steel Twin I-Beam FRAME
- 28. FULL Walk-On Roof
- 29. Aluminum Framed, Fully Laminated Fiberglass Sidewalls
- 30. Radiant-Foil Insulation
- 31. Aluminum Frame floor joist
- 32. Slam latch Baggage Doors

FUZION CONSTRUCTION


Superior construction to provide long lasting durability means you will e



6 POINT HYDRAULIC AUTO LEVELING SYSTEM

This system has the strength to lift 60,000 lb. off the ground-need to change a tire? No problem! Most importantly though, is the ease of use. One touch and the coach levels itself.

It also remembers the point at which you unhook from the truck so when it comes time to hitch back up-press a button and you are back at that height! Other brands use an electric system which is slower, weaker, and you have to pull the pins on all 6 legs to get them to drop!



Fuzion's front cap design leads the way in both form and function. This new cap offers improved turning radius and the sleek aerodynamic shape helps improve towability and handling.

Cap is equipped with LED docking lights, and Hitch Vision to make hitching and unhitching a breeze both day and night. Additional LED lights on the cap add a distinctive look to your new Fuzion.

All Fuzion fifth wheels are now high profile for more headroom in the bedroom area and also share the same cap.

















BLIZZARD PACKAGE

R-31 FLOOR

Fuzion'
Don'
pate
SIVE
The sive
and class are class are green are class are

Fuzion's Blizzard Package offers the best in the industry when it comes to high tech insulation.

Don't be fooled by advertisements which claim "Tested to Zero Degrees". Ever ask them if it passed or failed? Fuzion's Blizzard Package is the real deal with R31 "Radiant Foil Technology". This insulation is used in the floor, wrapped around all of the holding tanks, used in the ceiling and wrapped around the front of the unit under the cap and in the gooseneck floor resulting in an R-factor of 24 under the bedroom. At Fuzion, we also use RFT R-24 in the slide rooms

in an R-factor of 24 under the bedroom. At Fuzion, we also use RFT R-24 in the slide rooms as well. To enhance the RFT's ability to maintain temperatures, we duct heat into the garage and the pass through compartment. This process exceeds most of the competition who claim the compartments are heated while it is only a heat duct passing through without a register delivering hot air! Fuzion also installs two attic vents helping to eliminate the possibility of condensation build up in the roof insulation.

FIFTH WHEEL FLOORPLANS

MODEL	310	315	342	375	381	390	395	399
SHIPPING WEIGHT	11840	12030	12740	14160	13990	14680	14125	14055
CARRYING CAPACITY	4660	4470	3710	3840	4010	3320	3875	3945
HITCH WEIGHT	2870	2960	3090	3365	3315	3290	3100	3500
EXTERIOR LENGTH*	35' 7"	36' 5"	37' 7"	40' 4"	40' 11"	42' 3"	40' 6"	41'
EXTERIOR HEIGHT	13' 1"	13' 1"	13' 1"	13' 3"	13' 3"	13' 3"	13' 3"	13' 3"
FRESH WATER	112	112	112	112	112	112	112	112
WASTE WATER	43	43	43	43	86	86	86	43
GRAY WATER	86	86	86	86	43	76	43	86
LPG CAPACITY LB.	60	60	60	60	60	60	60	60
TIRE SIZE	ST235/80R16E	ST235/80R16E	ST235/80R16E	ST235/80R16E	ST235/80R16E	ST235/80R16E	ST235/80R16E	ST235/80R16E

DISCLAIMER: Product information is as accurate as possible as of the date of publication of this brochure. All features, floor plans, and specifications in this brochure are subject to change without notice. Please also consult Keystone's web site at www.keystonerv.com for more current product information and specifications. Tow Vehicle Disclaimer. CAUTION: Owners of Keystone recreational vehicles are solely responsible for the selection and proper use of tow vehicles. All customers should consult with a motor vehicle manufacturer or their dealer concerning the purchase and use of suitable tow vehicles for Keystone products. Keystone disclaims any liability or damages suffered as a result of the selection, operation, use or misuse of a tow vehicle. KEYSTONE'S LIMITED WARRANTY DOES NOT COVER DAMAGE TO THE RECREATIONAL VEHICLE OR THE TOW VEHICLE AS A RESULT OF THE SELECTION, OPERATION, USE OR MISUSE OF THE TOW VEHICLE. *Length is defined as the distance from the centerline of hitch pin/coupler to rear bumper of trailer. 11/12

INTERIOR

- » Premium Bluetooth Compatible Stereo with CD/DVD Player, Flat Panel LED HDTV, Sound Bar with wireless sub, 2 All Weather Exterior Speakers, Sub-woofer in Enclosed Speaker Box, A & B Indoor/Outdoor Speaker Switch
- » Fuzion Central Command Center
- »12 Volt Disconnect
- » Ducted 15,000 BTU A/C with Cold Air Dump
- » Wired, Braced, and Ducted for 2nd A/C in Bedroom
- »Insulated A/C Ductwork
- »30" Residential Microwave
- »3 Burner Range Top and 22" Oven
- »8 or 12 Cu. Ft. Refrigerator (per model)
- » Raised Solid Wood Refer Panel (8')
- » Professional Bottle Opener
- »Kitchen Sink Covers
- » Solid Cherry Cabinet Doors
- » Lumber-Core Cabinetry
- » Screwed Cabinetry No Staples
- » Residential Cabinet Hardware
- »Solid Wood Drawer Frames

- » 80lb. Rated Full-Extension Ball Bearing Drawer Guides
- » Recessed LED Puck Lighting
- » Custom Furniture
- » Hide-a-Bed Sofa with Flip-Down Arm Rest and Built-In Cup Holders (select models)
- » Huge U-Shaped Dinette with Tri-Fold Bed System
- » Night Shades
- » Cross Ventilation Throughout All Windows Open
- » Multiple Sky Windows (most models)
- » Vinyl Wrapped Hard Window Treatments with Fabric Inlay
- »30" Wide Radius Entry Door with Screen
- » Multiple Cable TV Connections
- » Satellite Prep
- » Digital Splitters Throughout for HDTV
- »TV Antenna with Power Booster
- » Exterior Stereo Antenna
- » 60" x 80" Residential Size Oueen Bed
- » Deluxe Memory Foam Mattress
- » Extra Large Storage Under Bed
- » 2 Windows in Bed Slide Cross Ventilation
- » Residential Shower Surround

- » Residential, Adjustable, Hand-Held Massaging Shower Fixture
- » Skylight Over Shower
- » Porcelain Toilet with Foot Flush
- » Power Exhaust Fan in Commode Room
- » Mirrored Medicine Cabinet
- » Steel Loft Bunk Ladder
- » 60" x 80" Residential Size Loft Mattress
- » LPG Detector
- » Carbon Monoxide Detector
- » Fire Extinguisher
- » GFI Duplex Receptacles

*OPTIONS

- » 5500 Watt Generator
- » Double Electric Beds with Dual Opposing Sofas
- » 6pt. Level-Up System
- » 2nd A/C with Heat Strip
- » Dual Pane Windows
- » Rear Ramp Patio with Awning
- » Heat Pads for Tanks
- » Fuzion Full Body Paint

FIFTH WHEEL STANDARDS & OPTIONS

EXTERIOR

- » Aerodynamic Fiberglass Front Cap with Lights and Improved Turning Radius
- » Attic Vents
- »Step Light
- » Security Lights
- » Cargo Ramp Loading Lights
- » Compartment Lights
- » LED Tail/Brake Lights
- »Black Slide-Out End Walls
- » Frameless Tinted Safety Glass Windows
- » Crank Down Spare Tire and Carrier
- » Roof Ladder
- » Folding Entry Assist Handle with Padding

GARAGE

- » Safety Glass 5' Patio Door with Screen and Privacy Curtain with Tie-Back (select models)
- » Washer/Dryer Prep (most models)

- » Diamond Plate Protection on Sidewalls
- » Metal RAM Air Vents (2)
- » 8' Spring Assisted Ramp Door
- » Full Size 30" Wide Entry Door with Screen
- » Gas/Oil Resistant Tuff-Ply Flooring
- » 2500lb. Frame Welded Tie-Downs
- » Ducted A/C, Ducted Heat
- » Fuel Station with 12V Pump, 30 Gallon Fuel Tank, and Static Line
- » Cable TV Jack
- » Night Shades

EQUIPMENT

- »7,000 lb. EZ Lube Axles
- » Flipped Axles
- » Electric 2" x 12" Brakes on Every Wheel
- »16" Aluminum Wheels
- » 16" Load Range "E" Radial Tires
- »12 Gallon Gas / Electric Water Heater with Direct Spark Ignition

- » Low-Rise Triple Entrance Step
- » Electric One Touch Awning » Electric Rear Stabilizer Jacks
- » Hydraulic Front Landing Gear
- »50 AMP Service with Detachable Marine Power Cord
- » 100 AMP Converter
- » Water Heater By-Pass
- » Black Tank Flush
- » Enclosed Termination Valves
- » Outside Shower with Hot and Cold Water
- » Generator Prep with Start / Stop Switch, Hour Meter and Fuel Gauge
- »35,000 BTU Furnace
- » Heated, Insulated, Enclosed Holding Tanks
- » Hydraulic Slide-Out System with Manual Override

Features Centrally Located in Convenience Center



TRAVEL TRAILER FEATURES





- A Lighted Awning
- Tinted "Frameless" Windows
- **C** Electric Hitch Jack
- New Upgraded Graphics Package
- **E** Slam Latch Baggage Doors
- F Black Tank Flush

- **G** 8 CU. FT. Refrigerator
 - New upgraded Furniture with Integrated Trifold Bed
- Manual Pull Down Screen
- Frame Welded Tie-Downs
- K Two Exterior Speakers







INTERIOR

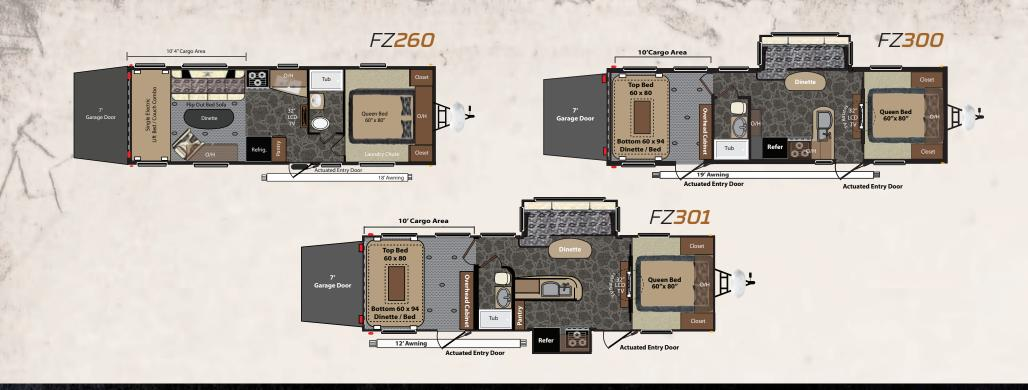
- » 32" LCD TV
- » CD/DVD Player with MP3 Connection
- » 2 Interior, 2 Exterior Speakers and a 10" Sub Woofer
- » Amplifier and A/B/C Speaker Switch
- » Custom Roll Over Sofa Sleeper
- » Residential Oueen Sized Mattress in the Bedroom
- » Dual Electric Beds with Couch Combo (260)
- » Dual Electric Beds with Picnic Table (N/A 260)
- » Night Shades and Mini Blinds
- » Microwave Oven
- » 3 Burner Cook Stove
- » 17" Oven
- » Generator Start/Stop Switch with Hour Meter and Fuel Gauge
- »15K Btu Ducted Air Conditioner
- » Ducted Furnace
- » Tuff Ply Flooring in the Cargo Area
- » 2 Ram Air Vents in the Cargo Area

EXTERIOR

- » Aluminum Constructed, Fully Laminated Fiberglass Sidewalls
- » Heated Enclosed Tanks
- » R-9 sidewall, R-9 roof, R9 floor insulation
- » 102" Wide Body
- »15" Wheels with 5,200 lb. Axles (260)
- »16" Wheels with 7,000 lb. Axles (300, 301)
- » Generator Prep
- » Spare Tire with Carrier
- » LED Tail and Brake Lights
- » Electric Patio Awning
- » Aluminum Wheels
- » Diamond Plate Rock Guard on the Front
- » Exterior Shower with Hot and Cold Water
- » 6 Gallon Gas/Electric Water Heater with DSI
- »30 Gallon Fuel Station with Pump

*OPTIONAL FEATURES

- » Onan 4000 Watt Gasoline Generator (260, 300)
- » Dual Pane Safety Glass Windows
- » Onan 5500 Watt Gasoline Gen. (301)
- » Dual AC's (301)
- » Patio System



TRAVEL TRAILER FLOORPLANS

MODEL	260	300	301
SHIPPING WEIGHT	6735	8445	8955
CARRYING CAPACITY	4555	4555	4045
HITCH WEIGHT	1130	1305	1495
EXTERIOR LENGTH*	30' 6"	34' 8"	34' 8"
EXTERIOR HEIGHT	12' 2"	12' 2"	12' 2"
FRESH WATER	106	106	106
WASTE WATER	32	32	32
GRAY WATER	32	32	32
LPG CAPACITY LB.	60	60	60
TIRE SIZE	ST225/75R15D	ST235/80R16E	ST235/80R16E



DISCLAIMER: Product information is as accurate as possible as of the date of publication of this brochure. All features, floor plans, and specifications in this brochure are subject to change without notice. Please also consult Keystone's web site at www.keystonerv.com for more current product information and specifications. CAUTION: Owners of Keystone recreational vehicles are solely responsible for the selection and proper use of tow vehicles. All customers should consult with a motor vehicle manufacturer or their dealer concerning the purchase and use of suitable tow vehicles for Keystone products. Keystone disclaims any liability or damages suffered as a result of the selection, operation, use or misuse of a tow vehicle. KEYSTONE'S LIMITED WARRANTY DOES NOT COVER DAMAGE TO THE RECREATIONAL VEHICLE OR THE TOW VEHICLE AS A RESULT OF THE SELECTION, OPERATION, USE OR MISUSE OF THE TOW VEHICLE. *Length is defined as the distance from the centerline of hitch pin/coupler to rear bumper of trailer. 11/12



Under 35-feet in length, these toy haulers are ideal for those looking to explore the back roads. Boasting a full sized 10-foot garage separated from the living area by a vapor door. Fuzion is one of the few smaller toy hauler trailers on the market with these unique features.















