YOUR
LITE WEIGHT

SPECIALIST

**

SUPER LITE, MICRO LITE & SHAMROCK

FLAGSTAFF















FLAGSTAFF

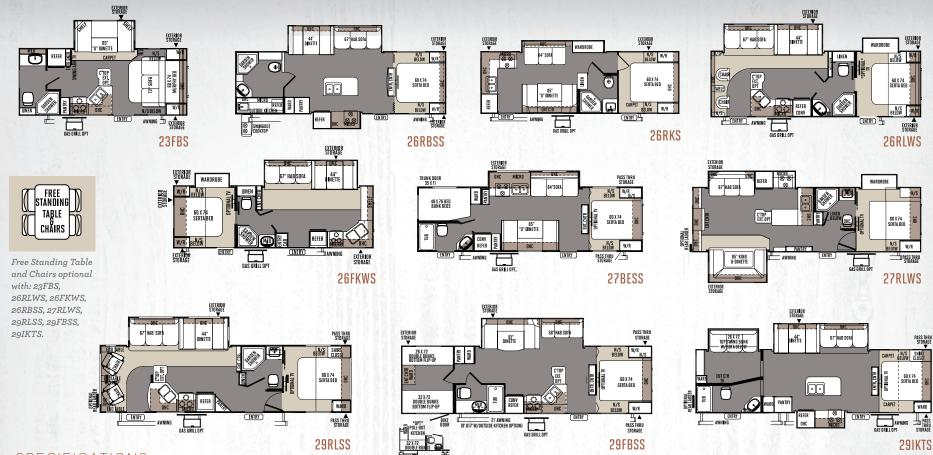
SUPER LITE

THE FLOOR PLAN YOU WANT IN THE SIZE YOU NEED.

We have custom designed our trailers with the best in style and amenities while keeping your towing needs in mind. Quality craftsmanship and attention to detail have been put into our Super Lite trailers—all with you in mind. The fully equipped kitchens with comfortable dinettes and convenient exterior storage compartments are just a couple notable features.



Rear bedroom with a spacious wardrobe slide



SPECIFICATIONS

 $Model \, number \, of \, any \, particular \, unit \, does \, not \, necessarily \, reflect \, the \, overall \, length \, of \, the \, unit \, itself. \, Dry \, weights \, are \, estimates.$

MODEL	23FBS	26RBSS	26RKS	26RLWS	26FKWS	27BESS	27RLWS	29RLSS	29FBSS	291KTS
BASE/DRY UNIT WEIGHT	4605	5934	5021	5665	5675	5246	6311	6150	5941	6267
BASE DRY HITCH WEIGHT	661	920	548	711	723	629	549	560	793	891
BASE DRY AXLE WEIGHT	3944	5014	4473	4954	4952	4617	5762	5590	5148	5376
CARGO CAPACITY	1808	1517	1489	1025	962	1345	1438	1372	1814	1586
LENGTH	23' 9"	31'	29' 5"	29' 8"	29' 7"	31'11"	31' 11"	33' 8"	33' 8"	33' 8"
WIDTH	96"	96"	96"	96"	96"	96"	96"	96"	96"	96"
HEIGHT W/O A/C	116"	112"	112"	115"	116"	111"	117"	114"	115"	115"
INTERIOR HEIGHT	80"	80"	80"	80"	80"	80"	80"	80"	80"	80"
FRESH WATER CAPACITY	36 GAL	36 GAL	36 GAL	36 GAL						
GRAY WATER CAPACITY	37 GAL	74 GAL	74 GAL	37 GAL	74 GAL	37 GAL	37 GAL	74 GAL	37 GAL	74 GAL
BLACK WATER CAPACITY	37 GAL	37 GAL	37 GAL	37 GAL						



INTRODUCING THE SUPER LITE

EMERALD PACKAGE

Flagstaff Super Lite has put together a group of appealing features to enhance the appearance of the Super Lite series of travel trailers. The Emerald Package adds style and luxury to a trailer already packed full of value. A complete list of the Emerald Package contents can be found in the Standards and Options section on page 15.



Tan Fiberglass Exterior w/Black Accents and Aluminum Wheels



Tinted Bonded Frameless Windows



Solid surface Corian Counter Top



Slam Latches on Tan Storage Doors



MICRO LITE

THE BEST MICRO LITE TRAILER ON THE MARKET.

When towing size and weight are your focus. You will find that these specially designed Micro Lite models offer flexible floor plans that provide you with more comfort and amenities that you would expect all within the towing capacity of many of the smaller vehicles on the road today.

Front Bedroom and Panoramic Window with Large Picturesque View





Murphy Bed Shown in the Down Position



Sofa Accessible w/ Murphy Bed in Stored Position.

FLAGSTAFF

MICRO LITE

ALL YOU NEED IN A PERFECT, COMPACT PACKAGE.

Micro Lite trailers are excellent for those who want to move from the tent camper to the Light weight towable. The light, small compact design was created for families driving vans and smal sport utility vehicles. With residential amenities and excellent features, you're sure to enjoy the Micro Lites.



25BHS



GAS GRILL OPT

25KS

SPECIFICATIONS

GAS GRILL OPT

REAR STORAGE OPTION ONLY

TUB REFER

TRIPLE BUNKS 2-26 X 72 1-26 X 67 LOWER

Model number of any particular unit does not necessarily reflect the overall length of the unit itself. Dry weights are estimates.

23LB

			other models a								
MODEL	19RB	19FD	19RD	18FBRS	21DS	21FBRS	23FB	23LB	25DS	25KS	25BHS
BASE/DRY UNIT WEIGHT	2871	2972	2710	3316	3865	3399	3756	3406	4023	4310	4377
BASE DRY HITCH WEIGHT	352	415	417	292	468	405	527	430	378	538	480
BASE DRY AXLE WEIGHT	2519	2557	2293	3024	3397	3399	3229	3406	3645	3772	3897
CARGO CAPACITY	943	905	1169	1338	943	963	1133	956	1833	1833	1833
LENGTH	20' 4"	20' 4"	20' 4"	20'	21' 8"	21' 8"	23' 9"	23' 8"	25' 8"	25' 8"	25' 10"
WIDTH	90"	90"	90"	96"	96"	96"	96"	96"	96"	96"	96"
HEIGHT W/O A/C	105"	105"	105"	109"	113"	111"	108"	108"	109"	110"	117"
INTERIOR HEIGHT	78"	78"	78"	80"	80"	90"	80"	80"	80"	80"	80"
FRESH WATER CAPACITY	36 GAL	36 GAL	36 GAL	36 GAL	36 GAL	36 GAL	36 GAL	36 GAL	36 GAL	36 GAL	36 GAL
GRAY WATER CAPACITY	30 GAL	30 GAL	30 GAL	30 GAL	30 GAL	30 GAL	30 GAL	30 GAL	30 GAL	30 GAL	30 GAL
BLACK WATER CAPACITY	30 GAL	30 GAL	30 GAL	30 GAL	30 GAL	30 GAL	30 GAL	30 GAL	30 GAL	30 GAL	30 GAL

GAS GRILL OPT

25DS




GAS GRILL OPT

POPULAR FEATURES

CAMPING WITH FLAGSTAFF IS ALWAYS COMFORTABLE.

Flagstaff takes pride in packing the most value possible into our Super Lite, Micro Lite and Shamrock series While coming standard with many features, you still have the flexibility to incorporate as many options as you choose to fit your camping preferences.





- Power Awning with

 Adjustable Rain Dump and

 LED Lighting (Opt.)
- 2 Solid Wood Door & Drawer Fronts with Metal Drawer Guides.
- 3 Aluminum Wheels (Opt., SL: Included w/ Emerald Package)
- 29" & 32" LCD w/ 5.1 Dolby Speaker System with "Bluetooth" Technology. (Opt. SL: Select Models)

08



- RVQ grill (Opt.) Fantastic Fan with Cover
- Water Filter (Std. Opt)
- Heated Innerspring Mattresses
- Outside Speakers
- Heated holding tanks with 12 volt heat pads secured to the bottom (Opt.)
- Outside Shower (Std.)
- Outside Antifreeze Inlet with Easy Access to Water Pump in Storage Compartment for convenient Winterizing. (Std.)
- Shamrock Bunk Cables No Support Poles Needed

9



GRAYSON





MONTEREY

REGENCY



CHERRY DÉCOR OPTION



HICKORY DÉCOR STANDARD



STANDARD FLOOR COVERING

OPTIONAL FLOOR COVERING

QUALITY CONSTRUCTION

HIGH QUALITY TRAILERS WHICH ARE BUILT TO ENDURE.

Quality built trailers always bring the same results: long-lasting products you can depend on to enjoy with your family year after year. These are some of our highlights.



8





- Glued and screwed wood cabinetry
- Aluminum dinette frames for added strength and weight savings
- Vacuum-bonded floor with 16" on center aluminum floor joists (Std. Super Lite, select Shamrock models)
- Extra large dinette storage drawers
- Full extension metal drawer guides in the kitchen
- 6 Dexter Torflex Axles:
 - Independent wheel suspension and self-damping action
 - Rubber cushioning eliminates metal-to-metal contact.
 - · Forged torsion arm for maximum strength

Models are also equipped with Dexter E-Z Lube® System and Nev-R-Adjust® Brakes.

- 7 Enclosed underbelly protects trailer components as well as increasing aerodynamics (Super Lite models only)
- 8 Aluminum Frame Construction with fiberglass exterior and deluxe graphics

ROOF CONSTRUCTION



Vacuum-bonded radius roof with vaulted ceiling providing superior insulation and more interior height.



4" thick roof with built in insulated A/C ducts



Built strong to enable you to conveniently perform periodic roof maintenance.



Structurally engineered materials makes our vacuum-bonded walls some of the strongest in the industry.

VACUUM-BONDED LAMINATED CONSTRUCTION



Flagstaff is one of the few manufacturers that is a . Our walls, floors, roof, fronts and backs are all aluminum framed and vacuum-bonded to ensure a light weight strong structural trailer.



FLAGSTAFF

SHAMROCK

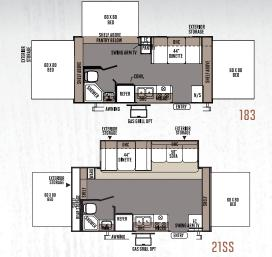
YOU'RE IN LUCK! WE HAVE A TRAILER JUST FOR YOU.

Whether you are interested in the expanded interior space provided by the spacious drop down bunks with heated innerspring mattresses or the ability to bring an ATV along with the feel of a traditional trailer, the Flagstaff Shamrock will deliver with the quality and amenities you expect. Flagstaff has redefined camping by allowing you to have the necessities of residential living on the campsite.





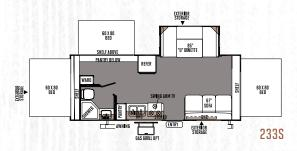








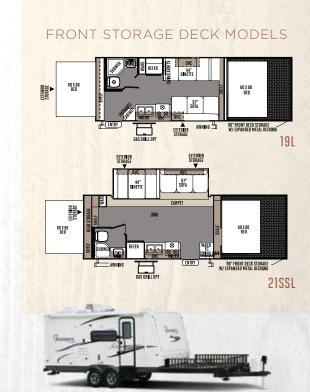




SPECIFICATIONS

Model number of any particular unit does not necessarily reflect the overall length of the unit itself. Dry weights are estimates.

MODEL	17	183	19	21DK	2188	231KSS	23SS	233S	19L	21SSL	
BASE/DRY UNIT WEIGHT	2969	3498	3524	3859	4316	4858	4333	4365	4432	4991	
BASE DRY HITCH WEIGHT	360	353	344	565	635	514	443	623	321	383	
BASE DRY AXLE WEIGHT	2609	3145	3180	3294	3681	4344	3890	3742	4111	4608	
CARGO CAPACITY	853	1217	1182	1068	2281	1618	1833	1833	2900	2354	
LENGTH	19'	20' 9"	20' 9"	21' 10"	21' 9"	24' 10"	24' 10"	24' 10"	30'1"	31'1"	
TRAILER LENGTH (Open)	23' 4"	25' 1"	25'1"	27' 10"	27' 9"	29' 2"	29' 2"	29' 2"	33' 5"	35' 2"	
WIDTH	96"	96"	96"	96"	96"	96"	96"	96"	96"	96"	
HEIGHT W/O A/C	1111"	110"	110"	113"	117"	115"	111"	111"	118"	117"	
INTERIOR HEIGHT	80"	80"	80"	80"	80"	80"	80"	80"	80"	80"	
FRESH WATER CAPACITY	36 GAL	36 GAL	36 GAL	36 GAL	36 GAL	36 GAL	36 GAL	36 GAL	36 GAL	36 GAL	
GRAY WATER CAPACITY	30 GAL	30 GAL	30 GAL	30 GAL	30 GAL	30 GAL	30 GAL	30 GAL	30 GAL	30 GAL	
BLACK WATER CAPACITY	30 GAL	30 GAL	30 GAL	30 GAL	30 GAL	30 GAL	30 GAL	30 GAL	30 GAL	30 GAL	



14

STANDARDS & OPTIONS

Standards & Options are subject to change.

MODELS	SL	ML	SH	MODELS	SL	ML	SH	MODELS	SL	ML	SH
INTERIOR FEATURES				· 32" LCD TV With 5.1 Digital Dolby Surround Sound				· Solid Surface Corian Counter Tops in Kitchen	EP		
· Hickory Interior	S	S	S	Speaker System (Std. 27RLWS OPT. 26RBSS,				Double Bowl Sink w/ Residential Style Faucet (NA 19FD)	S	S	S
Cherry (w/ Solid Cherry Hand Rubbed Cabinet				27BESS, 29RLSS, 29FBSS, 29IKTS)	S*/0*			Residential One-Piece Sink Cover	S	S	S
Doors) Interior	0	0	0	Digital AM/FM/CD/DVD w/ Remote	S	S	S	· Cutting Board	S	S	S
· Upgraded Decorative Wood Slide Out Fascia	EP			· MP3 Player Hook-Up	S	S	S	· Counter Top Extension (Available 23FBS,			
Solid Wood and Raised Panel Doors and Drawers	S	S	S	Decorative Valances		S	S	26RLWS, 27RLWS, 29RLSS, 29FBSS, 25BHS Only)	0*	0*	
· Screwed and Glued Wood Cabinetry	S	S	S	Designer Valances w/ Lambrequin Arms	S			Water-Pur Filtration System	SO	SO	SO
Residential Full Extension Metal Drawer Guides in Kitchen	S	S	S	Mini Blinds	S			Tub Surround	S	S	S
· Flooring: Carpet and an Engineered Mold and Mildew				Night Shades		0	0	Bathroom Skylight	S	S	S
Resistant Floor Covering (21SS, 21SSL, 23IKSS, 233S				Day/Night Shades	0			· 110 DSI Gas/Electric Six Gallon "Quick Recovery"			
Only, All SL Models)	S		S*	· Swivel Chairs (Std. 26RLWS Only)	S*			Water Heater	SO	SO	SO
Engineered Mold and Mildew Resistant Floor Covering	S	S	S*	Serta Recliners (Std. 29RLSS Only)	S*			· Water Heater By-Pass Kit	S	S	S
Minimum Carpet	0			End Table with Attached Lamp (Std. 26RLWS, 29RLSS)	S*			Foot Flush Toilets	S	S	S
Ducted Furnace (23FBS Only)	S*	S	S	· Air Hide-A-Bed Sofa w/ Storage (Std. 26RLWS, 26RBSS,				· Create-A-Breeze Three Speed Fantastic Fan with			
· Floor Ducted Furnace (N/A 23FBS)	S*			26FKWS, 27RLWS, 29RLSS , 29FBSS, 29IKTS)				Vent Cover	SO	SO	SO
· 13,500 BTU Ducted Air (N/A 19RB, 19FD, 19RD, 18FBRS,				(Opt. 21SS/21SSL, 23IKSS)	S*		0*	Extra Create-a-Breeze Fan	0	0	S
17, 183, 19, 19L)	SO	S0*	S0*	· Aluminum Bed and Dinette Frames	S	S	S	· Murphy Bed System for Unmatched Floor Plan Flexibility			
· 15,000 BTU A/C	0	0	0	44" Family Dinette (N/A 21DS, 25BHS, 23FBS,				(STD. 23FBS, 25BHS, 25KS, 19RB, 19FD, 0PT. 23FB, 23LB)	S*	0*/S*	
· 13,500 Roof A/C (Std. 18FBRS, , 17, 183, 19, 19L)				26RKS, 27BESS, 27RLWS, 29FBSS, 21DK, 233S)	S*	S*	S*	· Heated Mattress	0	SO	SO
(Opt. 19RB, 19FD, 19RD)		S0*	SO*	· 48" X 84" Spacious King-U-Style Dinette				· Serta Upgrade Mattress All Walk Around Beds	S		
· Carbon Monoxide Detector	SO	SO	SO	(Std. 21DS, 25BHS, 23FBS, 26RKS, 27BESS, 27RLWS,							
· 12 Volt Power Plug Hook-up	S	S	S	29FBSS, 21DK, 233S)	S*	S*	S*	EXTERIOR FEATURES			
· CSA	0	0	0	Free Standing High Pressure Laminated Table with				· Fully Laminated Aluminum Frame (Floor, Sidewall, & Roof)	S	S	S
· Monitor Panel Switch Station	S	S	S	Swing Level Legs (Swing Level Legs N/A 19RB,				· Insulation Factors R-7 Side Wall, R-12 Floor and			
55 Amp Converter With Charger	S	S	S	19FD, 19RD, 18FBRS, 21FBRS)	S	S*	S	R-14 Ceiling	S	S	S
· Battery Disconnect Switch	S	S	S	· Free Standing Table and Chairs (23FBS, 26RLWS, 26FKWS				· Radius Roofs w/ Interior Vaulted Ceilings			
· LED 12 Volt Interior Lighting	S	S	S	26RBSS, 27RLWS, 29RLSS, 29FBSS, 29IKTS Only)	S*			(N/A 19RB, 19FD, 19RD)	S	S*	S
· Directional Reading Lights on Most Sofa Slides	S	S	S	· Stainless Steel Appliances	0	0	0	· Vinyl / Rubber Composite Roofing Membrane	S	S	S
· Bunk Fan/Light Combination with Each Bed			S	· Raised Refrigerator Panels	0	0	0	· T V Antenna w/ Cable & Satellite Hook-Up	S	S*	S
• Mounted 24" LCD TV (Opt. 19RB, 19FD, 19RD)	SO	SO*	SO	· Auto Gas/Electric Refrigerator	S	S	S	· Laminated Tan Fiberglass Sidewalls	EP		
· Bedroom Mounted 24" LCD TV (Opt. All SL Models				· 3 Burner High Output Gas Range w/ Glass Stove Top Cove	r S	S	S	· Electric Slide-Out (All Slide Out Models)	S	S	S
Except 23FBS, 23IKSS, 23SS, 233S)	0*	0*	0*	Gas Oven (Required 21DK, 23IKSS, 23SS, 25KS)				· Laminated Fiberglass Sidewalls	S	S	S
· 29" LCD TV With 5.1 Digital Dolby Surround				(Included w/ OPG: 19RB,19FD, 19RD Only)	SO	0*	0*	· Laminated Tan Fiberglass Sidewalls	EP		
Sound Speaker System (N/A 23FBS)	0			· Microwave Oven	S	S	S	· Electric Slide-Out (All Slide Out Models)	S	S	S

SL = SUPER LITE
ML = MICRO LITE

SH = SHAMROCK S = STANDARD SO = STANDARD OPTION
O = OPTIONAL

-- NOT AVAILABLE

OP = OPTIONAL PACKAGE

CP = CONVENIENCE PACKAGE
* = SELECTED MODELS











MODELS	SL	ML	SH	MODELS	SL	ML	SH	MODELS SL ML SH
Lower Front Diamond Plate Panel (N/A 19RB, 19FD, 19RD)	S	S*		· Torsion Axle, Rubber-Ryde Suspension	S	S	S	
Decorative Frame Skirting	S		S	Easy Lube Axles and Nev-R Adjust Brakes	S	S	S	OPTION PKG. G (19RB, 19FD, 19RD ONLY) INCLUDES: SO*
· Industrial Lockable Bed Latches			S	· Radial Tires w/ Nitro Fill	S	S	S	Gas Oven
Easy Step Assist to Access Bed Latches			S	Double or Triple Entry Step	S	S	S	Microwave Oven
Bed Cable System (No Poles)			S	· Off Road Package (Includes: 15" Off Road Tires				110 DSI Gas/Electric Six Gallon "Quick
· Rear Ladder	0			and Aluminum Wheels) (19L, 21SSL Only)			S*	Recovery" Water Heater
Power Awning With Adjustable Rain Dump and LED Lighting	SO SO	0	0	· Chrome-look Wheel Covers	0	0	0	TV Antenna w/ Cable & Satellite Hook-up
· Awning (Opt: 19RB, 19FD, 19RD)		S0*	SO	· Aluminum Wheels	O/EP	0	0	Spare Tire Carrier & Cover
· Awning Slide Topper	0	0	0	Spare Tire Carrier & Cover	SO	SO	0	Outside Speakers
Entrance / Screen Door	S	S	S	Electronically Controlled Heated Holding Tanks	0	0	0	
Large Assist Grab Handles	SO	S	S	Enclosed Holding Tanks	S			CONVENIENCE PKG. A (N/A 19RB, 19FD, 19RD) INCLUDES: SO*
Lighted Entry Stop and Scare Light	EP			· Black Water Flush	S			13,500 BTU Roof A/C (18FBRS Only)
Radius Corner Windows and Doors	S	S	S					13,500 BTU Ducted Air (All Except 18FBRS)
· Windows w/ Tinted Safety Glass	SO	SO	SO	CONVENIENCE PKG. B INCLUDES:	SO			Mounted 22" LCD TV w/ AM/FM Stereo, CD, DVD Player
· Tinted Bonded Frameless Windows	EP			13,500 BTU Ducted Air				Microwave Oven
· Thermopane Windows	0	0	0	Mounted 22" LCD TV w/ AM/FM Stereo, CD, DVD Player				110 DSI Gas/Electric Six Gallon "Quick Recovery"
Large Dinette Picture Window	S	S	S	Gas Oven				Water Heater
Outside Grill Prep	S	S	S	Microwave Oven				Awning
Outside Gas Grill and Worktable (Opt: 19RB, 19FD, 19RD)	SO	S0*	0	110 DSI Gas/Electric Six Gallon "Quick Recovery"				Windows w/ Tinted Safety Glass
Outside Speakers	S	S	S	Water Heater				Outside Grill and Worktable
· Outside Shower	S	S	S	Power Awning w/ LED Lighting				Outside Speakers
· 1/2 Sliding Storage Tray (N/A 19RB, 19FD, 19RD,				Large Assist Grab Handle				Spare Tire Carrier & Cover
23FB, Models w/ Murphy Bed, Opt. 23FBS, 17, 183, 19,				Windows w/ Tinted Safety Glass				
19L, 21SS, 21SSL, 23SS, 23IKSS,)	0	0	0	Outside Grill and Worktable				CONVENIENCE PACKAGE C INCLUDES: SO
Outside Antifreeze Stations	S	S	S	Outside Speakers				13,500 BTU Roof A/C (17, 183, 19, 19L)
· Slam Latches on Storage Doors	EP			Spare Tire Carrier & Cover				13,500 BTU Ducted Air (21DK, 21SS, 21SSL, 23SS, 23IKSS, 233S)
Two-20 Lb Gas Bottles			S					Mounted 22" LCD TV w/ TV Antenna & Cable Hook-up
Two-30 Lb Gas Bottles	S	S		EMERALD PACKAGE INCLUDES:	0			Microwave Oven
Molded Bottle Cover	S	S	S	Tan Colored Fiberglass				110 DSI Gas/Electric Six Gallon "Quick Recovery"
Surface Coated Steel I-Beam Frame (N/A 19RB, 19FD, 19RD	S	S*	S	Deep Tinted Frameless Bonded Windows				Water Heater
· 96" Front Storage Deck W/ 1300 LBS. Max Capacity				Slam Latches on Storage Doors				Awning
(19L, 21SSL Only)			S*	Exterior Step and "Scare" Light				Windows w/ Tinted Safety Glass
Power Tongue Jack	0	0	0	Aluminum Wheels				Outside Speakers
· Stabilizer Jacks	S	S	S	Solid Surface Corian Kitchen Counter top				
· Power Stabilizer Jacks	0			Upgraded Slide Fascia				



PRE-DELIVERY INSPECTION FACILITY

20,000 square feet of quality assurance. The bare essentials for a premium product. This state-of-the-art facility gives immediate daily feedback to production for quality assurance in every unit built.



Forest River, Inc. encourages our customers to purchase their Forest River products from a local dealership whenever possible for the following reasons: Forest River, Inc. dealers are independently owned and operated businesses so priority service and scheduling is at their discretion and is often provided to customers that purchased their unit at that dealership.

- Purchasing locally allows customers to establish meaningful relationships with a dealer, enhancing the RV experience through assistance with product questions, user tips or RV regulations for your state or country, and much more!
- 3) Canadian customers must meet requirements to bring an RV purchased out of the country to their home. These requirements may involve additional inspections and certifications, taxes and fees. Your local Canadian Dealer is a professional at meeting these requirements.
- 4) Scheduling timely warranty repairs and adjustments through a local dealership provides far greater flexibility and convenience to you, the customer!

It is the goal of Forest River, Inc. that all of our RV owners fully enjoy the RV experience and that customer satisfaction meets or exceeds their expectations!



FLAGSTAFF

WARRANTY

For details on Flagstaff's complete warranty program, see your Flagstaff dealer. When it comes to backing products with the same quality and commitment it has when it begins the manufacturing process, the only name you have to remember when you're looking for a recreational vehicle is Flagstaff. Flagstaff offers the following additional limited warranties to the original purchasers. Consult written warranty for details.

1. Twelve-year vinyl roof warranty, 2. Two-year fiberglass warranty, 3. Five-year axle warranty, 4. Five-year tent warranty, 5. One-year bumper to bumper warranty, 6. Available second-year warranty

24/7 EMERGENCY ROADSIDE ASSISTANCE

For a worry-free ownership experience
Forest River includes one year of Coach-Net RV Technical & Roadside Assistance with each RV purchase. Whether new to the RV lifestyle or an experienced RV enthusiast, Forest River owners have 24/7 access to technical, operational and emergency road service coverage throughout the US & Canada.

Coach-Net's fast, dependable service is just a phone call away.

YOUR FLAGSTAFF DEALER

201 West Elm Millersburg, IN 46543 | www.forestriverinc.com/Flagstaff 574.642.2640



Learn More

Scan this barcode using

a QR Reader on your

smart phone to learn

more about Forest River.



A Berkshire Hathaway company.

All specifications contained herein are based on the latest product information at time of printing. Forest River reserves the right to make changes in colors, materials, equipment and specifications at any time without notice and assumes no responsibility for any errors in this prochure. Litho. U.S.A | W: 2014.03.14