

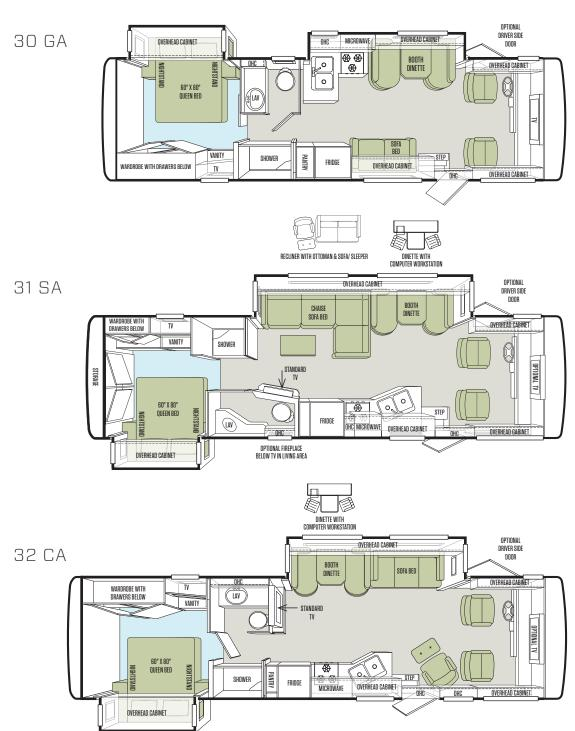
Spacious and tailor-made to suit.

Floor plans in the 2014 Allegro allow you the flexibility to expand lodging capacity by adding compact bunk beds or a plush chaise sofa bed. No matter which options you choose, you'll have room for all your things thanks to Tiffin's Store-It-All™ Assurance. To completely customize your coach, personalize interiors with your choice of fabrics and finishes, each with matching window valences, solid wood cabinet fascias, and standard solid surface countertops.

TIFFIN INNOVATION: EXTRAORDINAIRE™ AC SYSTEM

The interior ambiance in your Tiffin coach is enhanced by a state-of-the-art heating and cooling method, developed by Tiffin engineers for exclusive use in our luxury coaches. Modeled on residential-style systems, it uses adjustable registers and return vents placed the length of the ceiling to keep the airflow moving in a circular pattern to maintain your desired interior temperature. Whisper quiet and incredibly efficient, it easily lives up to its name — Extraordinaire.





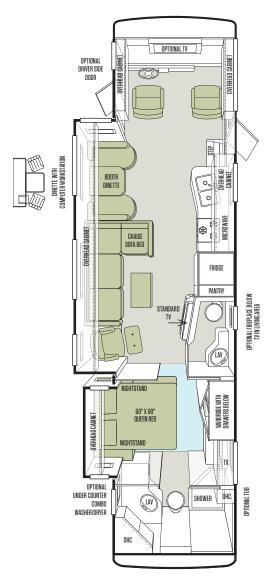
34 TGA

35 QBA

36 LA









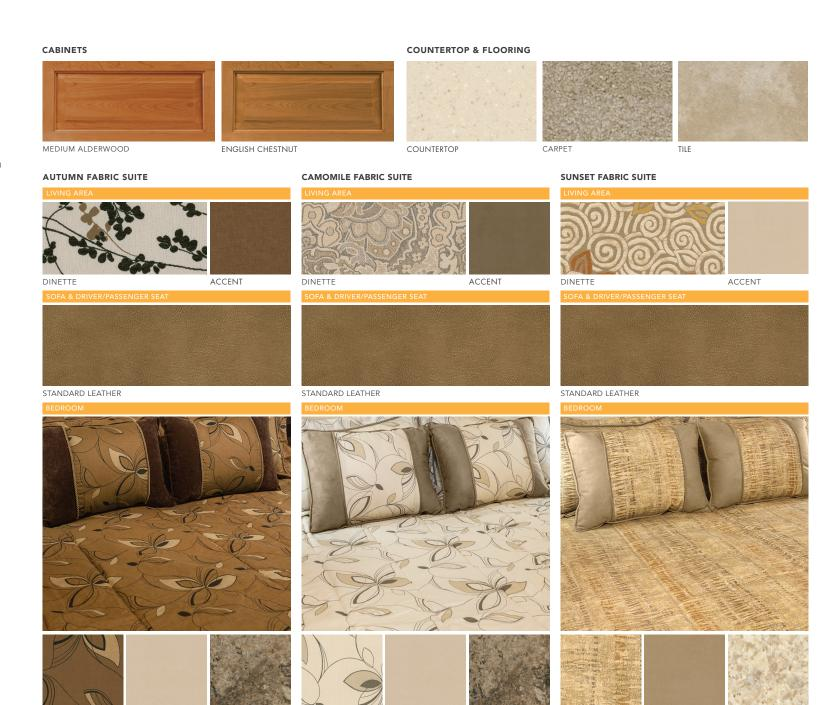






INTERIOR DÉCOR

With upscale finishings and intricate design details, Tiffin Motorhomes sets the standard for interior luxury in the RV industry, providing a beautiful backdrop personalized to your taste. For the 2014 Allegro, you have three exclusive interior fabric suites to choose from. All designed to complement the hardwood cabinetry built by hand by our Red Bay craftsmen, as well as your personal decorative touches.



Allegro cabinet doors & fascias are made of solid wood, & all cabinet finishes are available in combination with any fabric suite. All options may not be available in every model. Because of progressive improvements, specifications, standard & optional equipment are subject to change without notice or obligation. For a complete & up-to-date list of available options & specifications, visit tiffinmotorhomes.com

ACCENT

BACKSPLASH

MAIN

ACCENT

BACKSPLASH

BACKSPLASH

MAIN

ACCENT

MAIN

2014 ALLEGRO SPECIFICATIONS

GENERAL INTERIOR

- High Gloss Raised Panel Hardwood Cabinet Doors
- Solid Wood Cabinet Fascias
- Ball Bearing Drawer Slides
- Soft Touch Vinyl Ceiling
- Vinyl Tile Flooring (Excluding Slide-outs)
- LED Bulbs

- Scotchgard® Treated Fabrics
- Chainless Solar/Privacy Shades
- Power Fantastic® Fan
- Tank Level Monitor System
- Smoke Detector
- Home Theater Surround Sound (Includes DVD Player)

- 6-gallon DSI Gas/Electric Water Heater
- Carbon Monoxide Detector
- LPG Leak Detector
- Ducted Furnace System
- Multiplex Wiring
- Extraordinaire[™] AC System

AVAILABLE OPTIONS:	30 GA	31 SA	32 CA	34 TGA	35 QBA	36 LA
Central Vacuum Cleaner	0	0	0	0	0	0
English Chestnut Solid Cabinet Doors & Drawer Fronts	0	0	0	0	0	0
Medium Alderwood Solid Cabinet Doors & Drawer Fronts	0	0	0	0	0	0
Combo Washer/Dryer Under Counter in Back Bath (Includes 10 Gallon Water Heater)	NA	NA	NA	NA	NA	0
Ceramic Tile in Living Room & Bathroom Areas	NA	NA	NA	NA	NA	0

GENERAL EXTERIOR

STANDARD ON ALL MODELS

- Fiberglass Front & Rear Caps
- Fiberglass Roof Cap
- Tinted One-piece Windshield
- Foil Wrap Insulation Barrier
- 5.5 kw Onan® Generator
- Two High Profile Roof ACs (High Efficiency)
- Double Electric Step
- 1/4" Thick Single Pane Windows
- Horizontal Mounted Wipers
- Heated Power Mirrors
- Exterior Patio Light
- · Awning(s) Over Slide-outs
- Hydraulic Automatic Leveling Jacks

- BASF Full-body Paint
- Two 6 V Auxiliary Batteries
- Exterior Rinse Hose/Shower
- Water Filtration System
- Low-point Water Drain Lines
- Lighted Plumbing Compartment
- Lighted Basement Storage
- · Convenient Compartment Doors with Gas Shocks
- Single Handle Lockable Storage Door Latches
- Heated Water & Holding Tank Compartment
- Digital TV Antenna
- Cable TV Ready Hook-up
- Chrome Mirror Heads with Integrated Turn Signal Cameras

- Power Patio Awning with Aluminum Weather Shield
- Front Cap Protective Film
- Water Heater Bypass System
- 50 Amp Service
- Black Holding Tank Flush System
- Gravity Water Fill
- 110 V Exterior Receptacle
- 110 V/12 V Converter (Integrated with Inverter)
- Inverter Operates TVs, Surround
- Sound & Residential Refrigerator
- Roof Ladder
- External Tripod Satellite Hook-up

AVAILABLE OPTIONS:	30 GA	31 SA	32 CA	34 TGA	35 QBA	36 LA
7.0 kw Onan® Generator	0	0	0	0	0	0
Automatic Satellite Dish*	0	0	0	0	0	0
One High Profile Roof AC with Heat Pump (Requires 7.0 kw Generator/Replaces One Standard AC)	0	0	0	0	0	0
Exterior TV	0	0	0	0	0	0

^{*}High-definition programming is not available on a domed satellite antenna unless you subscribe to DISH Network®.







2014 ALLEGRO SPECIFICATIONS

COCKPIT

STANDARD ON ALL MODELS:

- Entry Floor Light
- Non-power Halo Leatherette Driver & Passenger Seats
- 12 V Disconnect Switch
- Back-up Camera with Color Monitor

- USB Dash Receptacle
- Lighted Instrument Panel
- CD Player & AM/FM Stereo
- Two Cupholders
- Passenger Slide Tray/Drawer

- 12 V Dash Receptacle
- Tilt Steering Wheel
- Dual Dash Fans
- Power Solar/Privacy Windshield Shades

- Manual Solar/Privacy Shades on Side Windows
- Fire Extinguisher
- Satellite-ready Radio (Requires Subscription)

AVAILABLE OPTIONS:	30 GA	31 SA	32 CA	34 TGA	35 QBA	36 LA
Halo Leatherette Power Driver & Passenger Seats	0	0	0	0	0	0
Driver Door with Power Window	0	0	0	0	0	0
Front Overhead TV	S	0	0	0	0	0
In-dash Navigation System	0	0	0	0	0	0
Power Passenger Seat Footrest	0	0	0	0	0	0

AUTOMOTIVE

STANDARD ON ALL MODELS

• TorqShift® 5-speed Automatic Overdrive with Tow/Haul Mode

Cruise Control

• Emergency Start Switch

CHASSIS OPTIONS

FORD CHASSIS:	30 GA	31 SA	32 CA	34 TGA	35 QBA	36 LA
Engine 6.8-liter V10 362 HP @ 4,750 RPM	S	S	S	S	S	S
Torque (lb – Ft. Max Net) 457 @ 3,250 RPM	S	S	S	S	S	S
GAWR – Front	8,000 lb	8,000 lb	8,000 lb	9,000 lb	9,000 lb	9,000 lb
GAWR – Rear	15,000 lb	15,000 lb	15,000 lb	15,500 lb	15,500 lb	15,500 lb
GVWR	22,000 lb	22,000 lb	22,000 lb	24,000 lb	24,000 lb	24,000 lb
GCWR	26,000 lb	26,000 lb	26,000 lb	30,000 lb	30,000 lb	30,000 lb
Fuel Tank (Gallons)	80	80	80	80	80	80
Alternator Amps	175	175	175	175	175	175
Trailer Hitch Capacity	5,000 lb					

WEIGHTS & MEASURES

OVERALL:	30 GA	31 SA	32 CA	34 TGA	35 QBA	36 LA
Overall Length (Approximate)	31' 5"	33' 5"	32' 10"	34' 10"	35' 10"	36' 10"
Overall Height with Roof Air (Maximum)	12' 10"	12' 10"	12' 10"	12' 10"	12' 10"	12' 10"
Interior Height	83.5"	83.5"	83.5"	83.5"	83.5"	83.5"
Overall Width	101"	101"	101"	101"	101"	101"
Interior Width	96"	96"	96"	96"	96"	96"
Fresh Water (Gallons)	70	70	70	70	70	70
Black Water (Gallons)	50	50	50	50	50	50
Grey Water (Gallons)	66	66	66	66	66	66
LPG Tank (Gallons; can only be filled to 80% capacity)	24	24	24	24	24	24
Basement Storage (Cubic Feet – Approximate)	128	140	138	169	183	203
Wheel Base	208"	228"	228"	242"	242"	252"
Tire Size	235/80R22.5-GXRV	235/80R22.5-GXRV	235/80R22.5-GXRV	255/80R22.5-GXRV	255/80R22.5-GXRV	255/80R22.5-GXRV
Minimum Garage Height	13'	13'	13'	13'	13'	13'

2014 ALLEGRO SPECIFICATIONS

LIVING AREA/DINETTE

STANDARD ON ALL MODELS:

• Contemporary Booth Dinette with Large Pullout Storage Drawers

• Decorative Wall Art on Certain Floor Plans

• Home Theater Surround Sound System (Includes DVD Player)

AVAILABLE OPTIONS:	30 GA	31 SA	32 CA	34 TGA	35 QBA	36 LA
Recliner & Ottoman	NA	0	S	S	S	S
Halo Leatherette DE Sofa/Sleeper	S	0	S	0	0	NA
Halo Leatherette L-shaped Sofa/Sleeper	NA	S	NA	NA	NA	S
Halo Leatherette Air Coil Hide-A-Bed Sofa/Sleeper	NA	0	0	0	0	NA
Dinette with Computer Workstation	NA	0	0	0	0	0
Midsection TV	NA	S	S	S	S	S
Fireplace below Midsection TV	NA	0	NA	NA	NA	0

KITCHEN

STANDARD ON ALL MODELS:

• Single Lever Bronze Sink Faucet

• Under Counter Mount Double Bowl Stainless Steel Sink

Microwave with Exterior Venting

• Spray Rinser at Sink Faucet

- Solid Surface Kitchen Countertops
- 2-door Refrigerator with Pantry

AVAILABLE OPTIONS:	30 GA	31 SA	32 CA	34 TGA	35 QBA	36 LA
Convection Microwave	0	0	0	0	0	0
4-door Refrigerator	NA	0	NA	NA	NA	0
Residential Refrigerator	NA	0	NA	NA	NA	0
Icemaker in Freezer (2-door Refrigerator)	0	0	0	0	0	0
Solid Wood Refrigerator Panels (2-door Refrigerator)	0	0	0	0	0	0
Surface Mounted 3-burner Cooktop with Solid Surface Covers & Oven	NA	S	S	S	S	S
3-burner Cooktop with Oven	S	NA	NA	NA	NA	NA

BATH

STANDARD ON ALL MODELS:

Medicine CabinetSkylight in Shower & LED Light

Water Pump Switch

• Molded Fiberglass One-piece Shower

• Fantastic® Fan

Bronze Vanity Faucet

AVAILABLE OPTIONS:	30 GA	31 SA	32 CA	34 TGA	35 QBA	36 LA
Tub (in Place of Shower)	NA	NA	NA	NA	NA	0

BEDROOM

STANDARD ON ALL MODELS:

- Wardrobe with Automatic Light
- Bed Comforter with Throw Pillows

- Lift Bed with Full Storage
- Wall-to-wall Carpet

- Chainless Solar/Privacy Shades
- TV

 Innerspring Queen Mattress (60" x 80 	,"
--	----

AVAILABLE OPTIONS:	30 GA	31 SA	32 CA	34 TGA	35 QBA	36 LA
Ceiling Fan	0	0	0	0	0	0
Bunk Beds (30" x 72") with Bunk Ladder	NA	NA	NA	NA	S	NA
DVD Monitors in Bunk Beds	NA	NA	NA	NA	0	NA

2014 ALLEGRO EXTERIOR DÉCOR

FULL-BODY PAINT SCHEMES



GOLD CORAL



MAROON CORAL



OCEANSIDE



ROCKY MOUNTAIN BROWN



SILVER SAND



SUNLIT SAND

PREMIUM PAINT SYSTEM

Our six-step full-body paint system features premium grade BASF paints sealed with three layers of superclear coat with ultraviolet protection. An additional layer of scratch-resistant plastic coating protects the front of the coach, stairwell, and entry door lock.



WARRANTY

You won't find a better warranty because you won't find a better-built coach.

The Tiffin Five-Star Warranty.
The best in the business, bar none.

At Tiffin Motorhomes, we build for quality first and foremost, limiting our production to just 12 coaches a day to ensure meticulous craftsmanship. It may not be the most business-savvy way to run a company but it is the best way. By investing the time and effort to do things right, we want you, as a Tiffin owner, to have the utmost confidence in your coach, as well as a peace of mind you won't find with other manufacturers. You see, not only do we stand proudly behind our product, we stand behind you as well.



*10

YEAR
CONSTRUCTION
WARRANTY

The structural integrity of the welded frame of entire coach is warranted for 10 years.

YEAR DELAMINATION WARRANTY

We guarantee against all exterior fiberglass delamination or wall separation for 5 years.

YEAR COMPREHENSIVE

WARRANTY

Your coach is warranted against defects in materials and workmanship for 12 months, or 12,000 miles of use.

YEAR
PREMIER COACH
ROADSIDE SERVICES

Available through Coach-Net, the country's largest RV emergency road service, this program provides 24/7 access to responsive roadside and technical assistance. * Ongoing Owner Support

No other motor home company can compare with Tiffin's exceptional customer service. Email us at **service@tiffinmotorhomes.com** or call us at **256/356.0261.**