

TIFFIN MOTORHOMES

ECIFICATIONS S D 2006

TIFFIN

ZEPHYR

PAINT COLORS



NASA



DESERT SAND



SUNLIT SAND

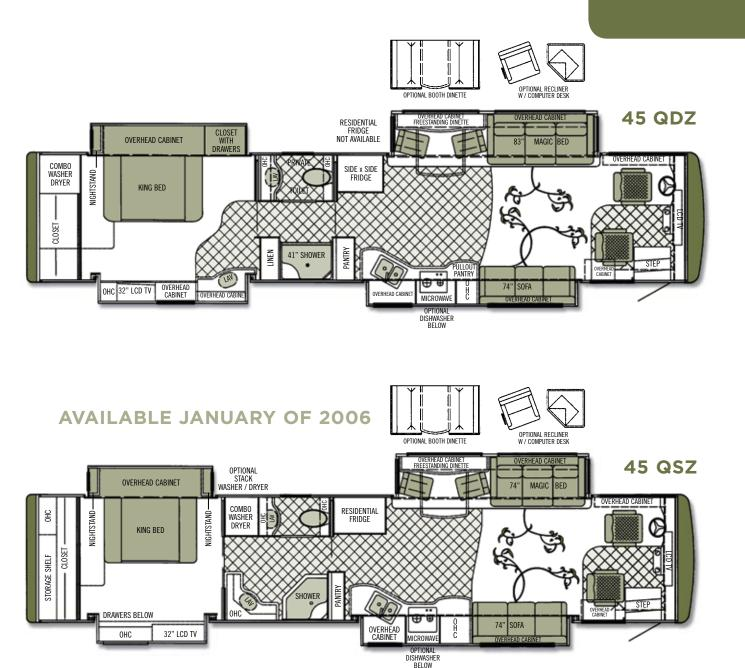
Tiffin Motorhomes, Inc. 105 2nd Street NW Red Bay, AL 35582 Call 256.356.8661 Fax 256.356.8219 www.tiffinmotorhomes.com For Parts and Service Call 256.356.0261

The following names are registered trademarks of Tiffin Motorhomes: Open Road[®], Phaeton[®], Allegro[®], Allegro Bay[®], Allegro Bus[®], Zephyr[®], Roughing It Smoothly[®], and Pusher[®].

TIFFIN

ZEPHYR

FLOOR PLANS



Additional floorplans may be available on our website: **www.tiffinmotorhomes.com** Aside from our unparalleled customer service, one of the things that Tiffin has been known for over the years is innovative floorplans.

TIFFIN

ZEPHYR

CABINETS FABRICS AND SPECS



Natural Cherry






Cherry Wood

Cherry Bark

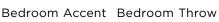
COSMOPOLITAN







oom Bedro







Sofa

Living Area Accent

Dinette



Carpet - Cosmopolitan

TUSCANY







Bedroom

Bedroom Accent Bedroom Throw



Sofa Living Area Accent

Dinette



Carpet - Tuscany

Our fabric designs and choices of wood grain are sure to suit every taste. All cabinet finishes are available in combination with all fabric schemes.

AUTOMOTIVE

STANDARD EQUIPMENT

- 500 HP @ 1,900-2,000 rpm Cummins ISM Engine
- Spartan K2 Chassis 500 HP
- 15,000 lb. Tow Hitch

- Tag Axle 10,000 lb. • Allison MH 4000 Transmission
 - 2 Stage Engine Brake
- 6 Cast Aluminum Wheels

Independent Front Suspension

Hadley SLS - Automatic Air Leveling System

Full Air Brakes

• VIP Smart Wheel

		,,	
STANDARD EQUIPMENT	MODEL	45 QDZ	45 QSZ
Torque (LbFt. Max. Net)		1550 @ 1,300	1550 @ 1,300
GVWR		44,600	44,600
GAWR-Front		14,600	14,600
GAWR-Rear		20,000	20,000
TAG Axle		10,000	10,000
GCWR		59,600	59,600
UVW		36,420	36,420
Fuel Tank (gallons)		150	150
Wheel Base		316" (292" From Front Axle to Dr	rive Axle) 316" (292" From Front Axle to Drive Axle)
Tire Size		295/80R22.5	295/80R22.5
Alternator Amps		270	270
OVERALL	MODEL	45 QDZ	45 QSZ
Overall Length – Approximately		44' 9"	44' 9"
Overall Height with Roof Air (Maximum)		12' 10"	12' 10"
Interior Height		84"	84"
Overall Width		101"	101"
Interior Width		96"	96"
Fresh Water (Gallons)		90	90
Black Water (Gallons)		46	46
Grey Water (Gallons)		70	70
LPG Tank (Gallons; can only be filled to 80% capacity)		24.4	24.4
Minimum Garage Height		13'	13'

STRUCTURAL

STANDARD EQUIPMENT

- Steel Cockpit Overhead Support Structure
- · Seamless One Piece Gel Coat Fiberglass Molded Roof Cap
- One Piece Molded Gel Coat Fiberglass Front & Rear Caps with Integrated Air Intake
- Laminated Gel Coat Fiberglass Sidewalls
- EXTERIOR

STANDARD EQUIPMENT

- One Piece Fiberglass Gel Coat Front & Rear Fenders with Integrated Storage
- · Fiberglass Gel Coat Engine Access Door with Swing Out Hinges & Shocks
- One Piece Aluminum Face Baggage Doors with Integrated Power Locks
- Pass Through Basement with Pull Out Storage Tray (Both Sides)
- Phone, 120v & 12v Outlets Inside Storage Compartment
- One Piece Pull Out Generator Access Door
- Fiberglass Water Service Center Panel & Compartment Three Low Profile Roof Air Conditioners with Heat Pumps
- · Easy Hook-Up Water Compartment with Built-in Hose Exits
- Multi-Port Manifold System for Hot & Cold Water Lines
- Hydraunic Heating System with Continuous Hot Water
- Water Pump Switch Located at Galley, Lavatories & Water Service Compartment • In-Motion Satellite System (Receiver Not Included)

• Swing-Out Basement Doors

One-Piece Panoramic Windshield

• 1/2" Laminated Floor Decking

- Black Tank & Grey Tank Flush System
- Water Filter System
- Vented Fresh Water Tank for Portable Water Fill

Steel/Aluminum Laminated Side Walls, Floor & Roof

. Insulated Roof Duct Laminated into Roof Construction

- · Recessed Fog Lights
- · Roof Mounted Air Horns

	MODEL 45 QDZ	45 QSZ	
4 House Batteries	S	NA	
8 House Batteries	NA	S	
10,000 ONAN Generator	S	NA	
12,500 ONAN Generator	NA	S	
2nd Slide Out Trav	0	0	

DRIVER'S COMPARTMENT

STANDARD EQUIPMENT

- · Ergonomic Wrap Around Dash with Burl Instrumentation Panels
- · Back Light Lettering for Dash Controls
- · Built-in Driver & Passenger Consoles with Controls
- 6-Way Power Driver & Passenger Seats with Co-Pilot Power Footrest Slide
- Integrated Pilot & Co-Pilot Seat Belts
- · Storage Drawers with Built-in Beverage Tray
- · Smart Wheel with Controls for ICC, Cruise & Windshield Wipers
- Adjustable Accelerator & Brake Pedals

· Pilot & Co-Pilot Map Lights Dual 12v Outlets in Dash Area

Power Steering

Power Sun Visors

· Compass with Outside Temperature

Driver & Passenger Overhead Fans

• Diamond Pattern Chrome Step Well Area

• Pull Down Black-out Screens on Driver/Passenger Windows

- Steel Basement Construction
- Insulated Firewall
- Insulated Steel Cage Engine Cover
- Lighted Exterior Grab Handle Deadbolt Entrance Door Lock Keyless Entry System
- Air Gliding Step Cover
- Rear Roof Ladder
- · Heavy Duty Rear Hitch
- Full Length "ZEPHYR" Mud Flap
- Side View & Rear Cameras
- TV Antenna
- Electric Power Cord Reel
- 3000 Watt Invertor with Generator Start • 27" Ext. TV with AM/FM Radio and CD

Computer / Navigational System

0

45 QDZ

- Color Rear Vision Monitor System
- · CB Radio with Antenna
- Sirius Radio (Requires Subscription)
- Cellular Phone Antenna
- In-Dash AM/FM Radio
- 32" LCD TV over Cockpit Area
- Quick Power Disconnect
- Fire Extinguisher

45 QSZ

0

· Spot Light Mounted on Roof

- · Porch Light

MODEL

Power Garden Hose Reel

- Outside Shower
 - Recessed Docking Lights
 - Basement & Outside Compartment Lights

ZEPHYR

SPECS REV 10/05

LIVING AREA / DINETTE STANDARD EQUIPMENT • Built In Dinette Cabinets with Storage (with free standing table) • Sculptured Carpet in Living Area • Home Theater System with DVD Player • Magic Bed on Driver Side-Cloth • Decorative Wall & Dinette Lighting Package Switching Box • Ultra Leather Magic Bed on Passenger Side • Full Length Mirrors in Living Area Carbon Monoxide Detector MODEL 45 QDZ 45 QSZ • VCR 0 0 Booth Dinette 0 0 • Recliner & Computer/End Table on Driver Side 0 0 •1 Ultra Leather Euro Recliner & Computer/End Table on Driver Side 0 0 • 2 Ultra Leather Recliners / Center Table on Driver Side NA 0 • 2 Ultra Leather Euro Recliners / Center Table on Driver Side NA 0 • Fully Tiled Living Room 0 0 • Ultra Leather Magic Bed on Driver Side 0 0 KITCHEN STANDARD EQUIPMENT Solid Surface Counter Tops with Accent Colors Convection Microwave with Stainless Front • Recessed Princess 2-Burner Cook Top with Solid Surface Covers • 14 Cu. Ft. Side-by-side Refrigerator with Stainless Front • Integrated Solid Surface Galley Sink with Solid Surface Covers • Mini Blinds & Hardwood Valance & Ice Maker (QDZ Only) Solid Surface Splash Guards with Metal Deco Inlays • Hardwood A/C Return & Galley Light Covers • Electric Residential Refrigerator with Hardwood Panel (QSZ Only) • Pull-Out Hardwood Pantry with Solid Surface Cutting Board • Triple Fluorescent Galley Light 45 QDZ 45 QSZ MODEL Dishwasher with Hardwood Front 0 0 BATH STANDARD EQUIPMENT • Two Lavatories with Medicine Cabinets and Drawers • Mini Blinds & Hardwood Valance • Towel Holders, Robe Hook, & Lavatory Accessories Package · Solid Surface Shower Walls with Molded Fiberglass Base Raised Panel Bath and Pocket Doors Electric Elush Commode • Integrated Solid Surface Lavatory Sinks · Cosmetic Lights over Lavatories BEDROOM STANDARD EQUIPMENT • Duvet Package with Pillows • Large Wardrobe Closet with Built-in Shelf & Sliding Hardwood/Mirror Doors Large Carpeted Storage Area beneath Bed • 32" OH LCD TV Shirt Closet with Drawers LP Detector · Select Comfort King Mattress with Nightstand • Built-in DVD /Radio (QDZ Only) Combination Washer/Dryer MODEL 45 QDZ 45 QSZ Stacked Washer / Dryer NA 0 **GENERAL INTERIOR** STANDARD EQUIPMENT • Wall Mounted Thermostats • Wallpaper Covering on Sidewalls • Rope Lights in Window Valances • 12v Attic Fans with Wall Mounted Controls • Padded Soft Touch Vinyl Ceiling with Recessed & Fluorescent Lights • 50 Amp Distribution with Surge Protection • 12v Fuse Panel Cable TV Hook-Up and Phone Jacks • Day/Night Pleated Shades with Hardwood Valances Accented with Fabric Solid Hardwood Arch/Raised Panel Doors · High-gloss Tile Flooring with Metal Deco Inlays Battery Disconnect Switch • Carpeted Cabinet Shelves • Built-in Speakers with Matching Hardwood Louvers Smoke Alarm • GFI Outlets at Galley & Lavatories Ball Bearing Drawer Slides Wall Mounted Switches for Lights & Accessories • Lighted Interior Grab Handle • In-Motion Digital Satellite System • Rope Lights Beneath Galley and Bedroom Vanity Area 45 QDZ 45 QSZ MODEL Natural Cherry Cabinetry 0 0 Cherry Bark Cabinetry 0 0

0

0

Cherry Wood Cabinetry